



PATRICK K. RYAN

ULSTER COUNTY EXECUTIVE

2021 - 2026 CAPITAL IMPROVEMENT PROGRAM

Index	Page #	Total Cost
Summary of Projects	1	
Debt Service 2011-2020	5	
Capital Outlays 2011-2020	6	
Statement of Debt	7	
Debt Authorized & Unissued	9	
Projects		
General Government - Equipment		
Central Auto Vehicles/ DPW	11	\$1,603,000
Information Services Technology Upgrade/Information Services	12	\$785,668
New Tax System Software Upgrade CP#564/Finance	13	\$550,000
Personal Computer Replacements/Information Services	14	\$185,056
General Government - Facilities		. ,
Card Readers for Substations CP#558/DPW	15	\$44,000
Carr Building Renovation / DPW	16	\$710,700
County Office Building Elevator and Interior Renovations / DPW	17	\$4,564,032
Courthouse Fascia, Exterior Repairs & Roof Replacement / DPW	18	\$5,000,000
Fariground Improvements CP#550/DPW	19	\$1,205,680
Golden Hill Water Tanks CP#495/DPW	20	\$1,100,000
HVAC/Weatherization Various Buildings	21	\$2,550,000
Parking Lot Kiosks/DPW	22	\$30,000
Perrine's Bridge Restoration/DPW	23	\$1,350,000
Quarry Complex Renovations/DPW	24	\$819,280
Reconstruction of Various Parking Lots/DPW	25	\$864,000
Records Storage Building/DPW	26	\$234,080
Relocation of Various Departments CP#556/DPW	27	\$3,000,000
Roof Replacement Program/DPW	28	\$10,000,000
Security Improvements Various Buildings/DPW	29	\$950,000
Sheriff's Department Impound Yard/DPW	30	\$102,500
Trudy Resnick Farber Building Repairs/DPW	31	\$258,720
UCLEC Energy Upgrades CP#519/DPW	32	\$1,510,000
UCLEC Fire Alarm & Heating/Cooling Controls Upgrade/DPW	33	\$600,000
Veterans' Cemetery Renovations CP#528/DPW	34	\$890,400

ndex	Page #	Total Cost
Education - Equipment		
Equipment and Technology CP#465,481,527,541,545,546 / UCCC	35	\$4,151,255
Education - Facilities		
Facilities Master Plan CP#491/ UCCC	36	\$285,000
Infrastructure Improvements CP#469,485,524,527/UCCC	37	\$15,109,169
Roof Replacement and Exterior Site Work CP#466,468,486,489,493/UCCC	38	\$16,178,080
Site Work Improvements CP#542/UCCC	39	\$6,275,000
Home & Community Service - Facilities		
Development Court LED Lighting Retrofit/Environment & DPW	40	\$496,303
EV Charging Stations/Environment & DPW	41	\$105,445
UCAT Rooftop Solar CP#574/Environment & DPW	42	\$297,000
Public Safety - Equipment		
County Wide Radio System CP#482/Emergency Management	43	\$9,508,067
Rapid Response Vessel CP#567/Sheriff	44	\$467,588
Transportation - Equipment		
Equipment Replacement-Roads & Bridges / DPW	45	\$9,345,000
Salt Preactivation System/DPW	46	\$654,431
Buses Mandatory Replacement/UCAT	47	\$13,318,296
Transportation - Infrastructure		
Asphalt Overlay of Various Roads/DPW	48	\$10,735,690
Bennett Road Bridge/DPW	49	\$250,000
Bridge Flag Response/DPW	50	\$814,202
Bridge Substructure Repairs/DPW	51	\$560,000
Bridge Superstructure Repairs/DPW	52	\$700,000
Construction of Various Shoulders/DPW	53	\$1,500,000
Creekside Drive Slope Failure CP#551/DPW	54	\$480,000
DPW Bridge Program/DPW	55	\$5,145,000
DPW Large Culvert Program/DPW	56	\$950,000
Fantinekill Bridge CP#508/DPW	57	\$1,428,480
Galeville Bridge Replacement/DPW	58	\$4,500,000
Golden Hill Roads/DPW	59	\$322,450
Guide Rail Replacement Program/DPW	60	\$780,000
Highway Safety Program CP#520/DPW	61	\$1,600,000
Maltby Hollow Bridge Replacement CP#533/DPW	62	\$3,000,000
McKinstry Bridge Replacement/DPW	63	\$3,500,000

Index	Page #	Total Cost
New Paltz Substation Parking Lot Replacement/DPW	64	\$145,000
New Salem Road Stabilization/DPW	65	\$150,000
Phoenicia Bridge Replacement/DPW	66	\$7,500,000
Reconstruction of Various Roads/DPW	67	\$3,900,000
Rt 299 Shoulder Widening CP#488/DPW	68	\$8,050,000
Salem Street Stabilization/DPW	69	\$100,000
Samsonville Road Culvert Replacement CP#540/DPW	70	\$550,000
Shawangunk Kill Bridge Rehabilitation CP#539/DPW	71	\$4,780,320
Sundown Bridge CP#390/DPW	72	\$2,195,000
Tongore Bridge CP#261/DPW	73	\$2,395,000
UCAT Electric Bus Charing Infrastructure CP#568/UCAT	74	\$256,606
UCAT Facility and Equipment Upgrade CP#513/UCAT	75	\$704,124
Western Avenue Repaving/DPW	76	\$530,500
Wolven Bridge Replacement CP#505/DPW	77	\$1,446,079
Economic Development/Culture & Recreation		
Broadband Initiative/Planning	78	\$1,240,000
Community Development Program/Planning	79	\$6,000,000
Transporation Planning Studies/Planning	80	\$900,000
Ashokan Rail Trail Structures/DPW	81	\$250,000
Enterprise West Redevelopment Project/DPW	82	\$2,905,995
Kingston Rail Trail CP#334/Planning	83	\$2,725,000
Midtown Linear Park CP#479/Planning	84	\$2,288,000
Open Space & Recreation Fund/Planning	85	\$3,129,000
Stream Management Plan/Planning	86	\$200,000



			2	021-2026 Capita Summa	2021-2026 Capital Improvement Program Summary of Projects Funding Loyds	rogram					
	New	Capital Project		5							
Project	Project	Number*	Prior Years	2021	2022	2023	2024	2025	2026	After 2026	Total
General Government											
Equipment											
Central Auto Vehicles	2	Recurring	\$0	\$1,097,000	\$292,000	\$214,000	\$0	\$0	\$0	\$0	\$1,603,000
Information Services Techology Upgrade	S		\$0	\$785,668	\$0	0\$	\$0	\$0	\$0	\$0	\$785,668
New Tax System Software Upgrade	S	CP 564	\$0	\$550,000	\$0	0\$	\$0	\$0	\$0	\$0	\$550,000
Personal Computer Replacements	Yes		\$0	\$185,056	\$0	\$0	\$0	\$0	\$0	\$0	\$185,056
Total General Government - Equipment			\$0	\$2,617,724	\$292,000	\$214,000	\$0	\$0	\$0	0\$	\$3,123,724
Facilities											
Card Readers for Substations	2	CP 558	\$0	\$44,000	\$0	\$0	\$0	\$0	\$0	\$0	\$44,000
Carr Building Renovations	8		\$0	\$0	\$76,200	\$634,500	0\$	\$0	\$0	\$0	\$710,700
County Office Bldg Elevator Renovations	Š		\$0	\$0	\$456,403	\$3,207,629	\$900,000	\$0	\$0	\$0	\$4,564,032
Court House Fascia & Roof Replacement	Š		\$0	\$2,500,000	\$2,500,000	\$0	\$0	\$0	\$0	\$0	\$5,000,000
Fairground Improvements	8	CP 550	\$118,400	\$880,680	\$206,600	\$0	\$0	\$0	\$0	\$0	\$1,205,680
Golden Hill Water Tanks	8	CP 495	\$45,455	\$125,000	\$929,545	\$0	\$0	\$0	\$0	\$0	\$1,100,000
HVAC/Weatherization Various Buildings	Yes		\$0	\$800,000	\$450,000	\$400,000	\$300,000	\$300,000	\$300,000	\$0	\$2,550,000
Parking Lot Kiosks	Yes		\$0	\$30,000	\$0	\$0	\$0	\$0	\$0	\$0	\$30,000
Perrine's Bridge Restoration	8		\$0	\$0	\$0	\$150,000	\$1,200,000	\$0	\$0	\$0	\$1,350,000
Quarry Complex Renovations	Š		\$0	\$0	\$350,000	\$369,280	\$100,000	\$0	\$0	\$0	\$819,280
Reconstruction of Various Parking Lots	Š		\$0	\$0	\$305,000	\$208,000	\$351,000	\$0	\$0	\$0	\$864,000
→ Records Storage Building	S		\$0	\$25,080	\$209,000	\$0	\$0	\$0	\$0	\$0	\$234,080
Relocation of Various Departments	8	CP 556	\$165,000	\$835,000	\$1,500,000	\$500,000	\$0	\$0	\$0	\$0	\$3,000,000
Roof Replacement Program	8		\$0	\$1,000,000	\$5,000,000	\$2,000,000	\$2,000,000	\$0	\$0	\$0	\$10,000,000
Security Improvements Various Buildings	S		\$0	\$0	\$150,000	\$400,000	\$400,000	\$0	\$0	\$0	\$950,000
Sheriff's Department Impound Yard	Š		\$0	\$102,500	\$0	\$0	\$0	\$0	\$0	\$0	\$102,500
Trudy Resnick Farber Building Repairs	S		\$0	\$20,000	\$160,000	\$78,720	\$0	\$0	\$0	\$0	\$258,720
UCLEC Energy Upgrades	Š	CP 519	\$510,000	\$1,000,000	\$0	\$0	\$0	\$0	\$0	\$0	\$1,510,000
UCLEC Fire Alarm/Heating Controls	Š		\$0	\$600,000	\$0	\$0	\$0	\$0	\$0	\$0	\$600,000
Veterans' Cemetary Renovations	Š	CP 528	\$170,400	\$0	\$720,000	0\$	\$0	\$0	\$0	\$0	\$890,400
Total General Government - Facilities			\$1,009,255	\$7,962,260	\$13,012,748	\$7,948,129	\$5,251,000	\$300,000	\$300,000	\$0	\$35,783,392

\$38,907,116

\$0

\$1,009,255 \$10,579,984 \$13,304,748 \$8,162,129 \$5,251,000 \$300,000 \$300,000

Total General Government

			20	21-2026 Capita Summa Func	2021-2026 Capital Improvement Program Summary of Projects Funding Levels	rogram					
Project	New Project	Capital Project Number*	Prior Years	2021	2022	2023	2024	2025	2026	After 2026	Total
Education											
Equipment SUNY Ulster Equipment & Technology	2	CP 541,545,546	\$957,932	\$0	\$1,150,000	\$993,323	\$450,000	\$300,000	\$300,000	0\$	\$4,151,255
Total Education - Equipment			\$957,932	\$0	\$1,150,000	\$993,323	\$450,000	\$300,000	\$300,000	\$0	\$4,151,255
Facilities SUNY Ulster Facilities Master Plan SUNY Ulster Infrastructure Improvements SUNY Ulster Roof Replacements SUNY Ulster Site Work Improvements	0 0 0 0 2 2 2 2	CP 491 CP 485,524,527 CP 486,489,493 CP 542	\$10,000 \$8,685,113 \$5,580,591	\$275,000 \$944,056 \$3,080,409 \$1,300,000	\$0 \$3,080,000 \$3,767,080 \$2,325,000	\$0 \$1,150,000 \$3,100,000 \$1,650,000	\$0 \$650,000 \$350,000 \$450,000	\$0 \$450,000 \$150,000 \$350,000	\$0 \$150,000 \$150,000 \$200,000	0\$ 0\$ 0\$	\$285,000 \$15,109,169 \$16,178,080 \$6,275,000
Total Education - Facilities			\$14,275,704	\$5,599,465	\$9,172,080	\$5,900,000	\$1,450,000	\$950,000	\$500,000	\$0	\$37,847,249
Total Education			\$15,233,636	\$5,599,465	\$10,322,080	\$6,893,323	\$1,900,000	\$1,250,000	\$800,000	0\$	\$41,998,504
Other Home & Community Service											
Facilities Development Court LED Lighting Retrofit EV Charging Stations DCAT Rooftop Solar	Yes No	CP 574	0\$ \$	\$184,303 \$105,445 \$47,000	\$312,000 \$0 \$250,000	0 0 0 0 0 0 0 0 0 0 0 0 0 0 0 0 0 0 0 0	0 0 0 0 9	0\$ \$0 \$0	0\$	0 0 0 0 0 0 0 0 0 0 0 0 0 0 0 0 0 0 0 0	\$496,303 \$105,445 \$297,000
Total Other Home & Community Svc - Facilities	s		\$0	\$336,748	\$562,000	\$0	\$0	\$0	\$0	\$0	\$898,748
Total Other Home & Community Svc			\$	\$336,748	\$562,000	\$	8	0 \$	0 \$	0\$	\$898,748
Public sarety											
Equipment County Wide Radio System Rapid Response Vessel	8 S	CP 482 CP 567	\$1,033,067 \$141,211	\$2,118,750 \$326,377	\$5,085,000 \$0	\$847,500 \$0	\$423,750 \$0	0\$	0\$ \$0	0\$	\$9,508,067 \$467,588
Total Public Safety - Equipment			\$1,174,278	\$2,445,127	\$5,085,000	\$847,500	\$423,750	0\$	\$0	0\$	\$9,975,655

\$9,975,655

\$0

\$0

\$0

\$423,750

\$847,500

\$5,085,000

\$1,174,278 \$2,445,127

Total Public Safety

			2	021-2026 Capita Summa	2021-2026 Capital Improvement Program Summary of Projects	Program					
				Fun	Funding Levels						
	New	Capital									
Project	Project	Number*	Prior Years	2021	2022	2023	2024	2025	2026	After 2026	Total
Transportation											
Equipment	I										
Highway Equipment	S	Recurring	\$0	\$2,585,000	\$2,690,000	\$2,000,000	\$1,335,000	\$735,000	\$0	\$0	\$9,345,000
Salt Preactivation System	8 N		\$0	\$0	\$188,031	\$466,400	\$0	\$0	\$0	\$0	\$654,431
UCAT Bus Replacement	<u>8</u>	Recurring	\$590,000	\$4,000,480	\$1,405,800	\$1,000,504	\$940,504	\$1,440,504	\$3,940,504	\$0	\$13,318,296
Total Transportation Equipment			\$590,000	\$6,585,480	\$4,283,831	\$3,466,904	\$2,275,504	\$2,175,504	\$3,940,504	0\$	\$23,317,727
Infastructure											
Asphalt Overlay of Various Roads	ջ I		\$0	\$5,130,000	\$0	\$0	\$5,605,690	\$0	\$0	\$0	\$10,735,690
Bennett Road Bridge	Yes		\$0	\$50,000	\$200,000	\$0	\$0	\$0	\$0	\$0	\$250,000
Bridge Flag Response	8	Recurring	\$100,000	\$105,000	\$110,250	\$115,763	\$121,551	\$127,628	\$134,010	\$0	\$814,202
Bridge Substructure Repairs	Yes		\$0	\$90,000	\$470,000	\$0	\$0	\$0	\$0	\$0	\$560,000
Bridge Superstructure Repairs	Yes		\$0	\$80,000	\$310,000	\$310,000	\$0	\$0	\$0	\$0	\$700,000
Construction of Various Shoulders	Š	Recurring	\$0	\$250,000	\$250,000	\$250,000	\$250,000	\$250,000	\$250,000	\$0	\$1,500,000
Creekside Drive Slope Failure	Š	CP 551	\$380,000	\$100,000	\$0	\$0	\$0	\$0	\$0	\$0	\$480,000
DPW Bridge Program	8	Recurring	\$0	\$750,000	\$915,000	\$995,000	\$940,000	\$865,000	\$680,000	\$0	\$5,145,000
DPW Large Culvert Program	8	Recurring	\$0	\$100,000	\$150,000	\$200,000	\$150,000	\$150,000	\$200,000	\$0	\$950,000
Fantinekill Bridge	S _O	CP 508	\$130,000	\$1,298,480	\$0	\$0	\$0	\$0	\$0	\$0	\$1,428,480
Galeville Bridge Replacement	Yes		\$0	\$75,000	\$175,000	\$4,250,000	\$0	\$0	\$0	\$0	\$4,500,000
Golden Hill Roads	Yes		\$0	\$322,450	\$0	\$0	\$0	\$0	\$0	\$0	\$322,450
ى Guide Rail Replacement Program	Yes	Recurring	\$0	\$130,000	\$130,000	\$130,000	\$130,000	\$130,000	\$130,000	\$0	\$780,000
Highway Safety Program	8 N	CP 520	\$400,000	\$200,000	\$200,000	\$200,000	\$200,000	\$200,000	\$200,000	\$0	\$1,600,000
Maltby Hollow Bridge Replacement	8	CP 533	\$120,000	\$2,880,000	\$0	\$0	\$0	\$0	\$0	\$0	\$3,000,000
McKinstry Bridge	Yes		\$0	\$200,000	\$3,300,000	\$0	\$0	\$0	\$0	\$0	\$3,500,000
New Paltz Substation Parking Lot	Yes		\$0	\$145,000	\$0	\$0	\$0	\$0	\$0	\$0	\$145,000
New Salem Road Stabilization	Š		\$10,000	\$140,000	\$0	\$0	\$0	\$0	\$0	\$0	\$150,000
Phoenicia Bridge Replacement	Yes		\$0	\$50,000	\$75,000	\$75,000	\$75,000	\$75,000	\$75,000	\$7,075,000	\$7,500,000
Reconstruction of Various Roads	2	Recurring	\$0	\$650,000	\$650,000	\$650,000	\$650,000	\$650,000	\$650,000	\$0	\$3,900,000
Rt 299 Shoulder Widening	S S	CP 488	\$250,000	\$900,000	\$6,900,000	\$0	\$0	\$0	\$0	\$0	\$8,050,000
Salem Street Stabilization	S		\$10,000	\$90,000	\$0	\$0	\$0	\$0	\$0	\$0	\$100,000
Samsonville Rd Culvert Replacement	S	CP 540	\$90,000	\$460,000	\$0	\$0	\$0	\$0	\$0	\$0	\$550,000
Shawangunk Kill Bridge Rehabilitatior	S S	CP 539	\$400,000	\$4,380,320	\$0	\$0	\$0	\$0	\$0	\$0	\$4,780,320
Sundown Bridge	Š	CP 390	\$0	\$2,195,000	\$0	\$0	\$0	\$0	\$0	\$0	\$2,195,000
Tongore Bridge	8 N	CP 261	\$306,000	\$2,089,000	\$0	\$0	\$0	\$0	\$0	\$0	\$2,395,000
UCAT Electric Bus Charging Infrastruct.	8 N	CP 568	\$25,000	\$231,606	\$0	\$0	\$0	\$0	\$0	\$0	\$256,606
UCAT Equipment & Facility Upgrade	8	CP 513	\$300,000	\$404,124	\$0	\$0	\$0	\$0	\$0	\$0	\$704,124
Western Ave Repaving	8 N		\$30,500	\$500,000	\$0	\$0	\$0	\$0	\$0	\$0	\$530,500
Wolven Bridge Replacement	8	CP 505	\$140,000	\$1,306,079	\$0	\$0	\$0	\$0	\$0	\$0	\$1,446,079
Total Transportation Infrastructure			\$2,691,500	\$25,302,059	\$13,835,250	\$7,175,763	\$8,122,241	\$2,447,628	\$2,319,010	\$7,075,000	\$68,968,451
Total Transportation	-		\$3,281,500	\$31,887,539	\$18,119,081	\$10,642,667	\$10,397,745	\$4,623,132	\$6,259,514	\$7,075,000	\$92,286,178

			20	121-2026 Capital	2021-2026 Capital Improvement Program	Program					
				Summa Fund	Summary of Projects Funding Levels	,					
	New	Capital Project									
Project	Project	Number*	Prior Years	2021	2022	2023	2024	2025	2026	After 2026	Total
Economic Development/Culture and Recreation	reation										
Economic Development	:		;				;	;	•	•	
Broadband Initiative	Yes		\$0	\$100,000	\$540,000	\$600,000	\$0	\$0	\$0	\$0	\$1,240,000
Community Development Program	Yes		\$0	\$1,000,000	\$1,000,000	\$1,000,000	\$1,000,000	\$1,000,000	\$1,000,000	\$0	\$6,000,000
Total Economic Development			0\$	\$1,100,000	\$1,540,000	\$1,600,000	\$1,000,000	\$1,000,000	\$1,000,000	0\$	\$7,240,000
October Office Contractor											
Planting Studies Transportation Planning Studies	2 		0\$	\$150.000	\$150,000	\$150,000	\$150,000	\$150.000	\$150,000	0\$	\$900,000
	2)))))))))))))))))))))))	
Total Planning Studies			\$0	\$150,000	\$150,000	\$150,000	\$150,000	\$150,000	\$150,000	\$0	\$900,000
وما بامن سام و وسام در											
Ashokan Rail Trail Structures	- Yes		€	O \$	000 028	\$12,000	\$75,000	\$13,000	\$80,000	(\$250,000
Enterprise West Redevelopment Project	Yes		\$399,282	\$529,400	\$1,462,813	\$514,500	0\$	0\$	0\$	0\$	\$2,905,995
Kingston Rail Trail	8 N	CP 334	\$305,000	\$2,420,000	0\$	0\$	\$0	\$0	\$0	\$0	\$2,725,000
Midtown Linear Park	No	CP 479	\$208,000	\$2,080,000	\$0	\$0	\$0	\$0	\$0	\$0	\$2,288,000
Open Space and Recreation Func	8 N		\$129,000	\$500,000	\$500,000	\$500,000	\$500,000	\$500,000	\$500,000	\$0	\$3,129,000
Stream Management Plan	8		\$0	\$160,000	\$40,000	\$0	\$0	\$0	\$0	\$0	\$200,000
Total Economic Develop/Recreation - Infrastructure	tructure		\$1,041,282	\$5,689,400	\$2,072,813	\$1,026,500	\$575,000	\$513,000	\$580,000	0\$	\$11,497,995
4		,	000	000 00	070 001	11	100	000 000	1	é	1000
Total Economic Development/Culture and Recreation	Culture and	Recreation	\$1,041,282	\$6,939,400	\$3,762,813	\$2,776,500	\$1,725,000	\$1,663,000	\$1,730,000	0\$	\$19,637,995

* - Recurring projects are established each year with a separate capital project number.

\$203,704,196

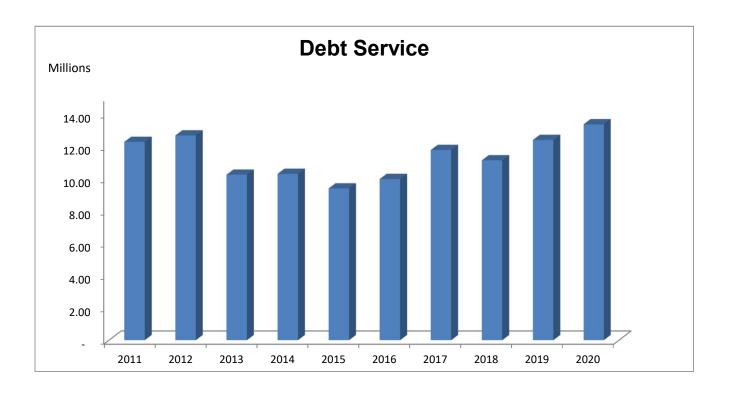
\$21,739,951 \$57,788,263 \$51,155,722 \$29,322,119 \$19,697,495 \$7,836,132 \$9,089,514 \$7,075,000

2021-2026 ULSTER COUNTY EXECUTIVE CAPITAL IMPROVEMENT PROGRAM

Debt Service 2011-2020

Year	Debt Service
2011	12,266,472
2012	12,664,303
2013	10,230,770
2014	10,287,660
2015	9,382,280
2016	9,966,352
2017	11,763,554
2018	11,122,291
2019	12,386,101
2020*	13,356,532

^{*2020} is based on actual amounts scheduled to be expended through December 31, 2020

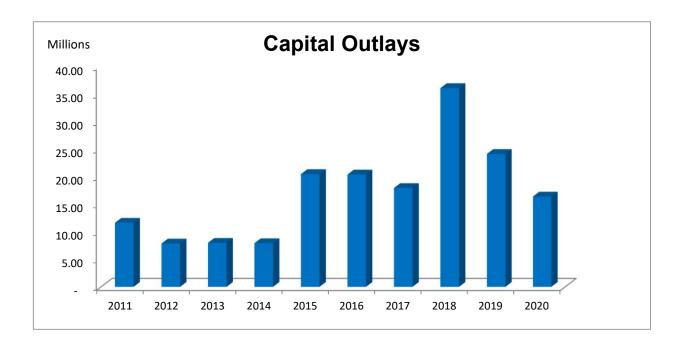


2021-2026 ULSTER COUNTY EXECUTIVE CAPITAL IMPROVEMENT PROGRAM

Capital Outlays 2011-2020

Year	Capital Outlays
2011	\$11,590,918
2012	\$7,832,289
2013	\$7,961,469
2014	\$7,894,984
2015	\$20,425,979
2016	\$20,343,361
2017	\$17,895,800
2018	\$36,036,194
2019	\$24,088,785
2020*	\$16,352,037

*2020 is based on nine months actual expenditures and three months projected expenditures.



STATEMENT OF DEBT

		MATURITY	INTEREST		PRINCIPAL
DEBT OUTSTANDING	ISSUE DATE	DATE	RATE	0	UTSTANDING
Serial Bonds: County					
Public Improvements (Refunding Bond)	June-2012	November-2024	4.29%		8,995,000
Law Enforcement Center (Refunding Bond)	June-2012	November-2029	4.44%		25,770,000
Public Improvements	November-2013	November-2028	2.53%		2,015,000
Public Improvements	November-2014	November-2027	2.00%		2,490,000
Public Improvements (Refunding Bond)	March-2015	November-2023	3.67%		2,280,809
Public Improvements	November-2015	November-2028	2.09%		4,015,000
Public Improvements	November-2016	November-2026	1.90%		663,100
Public Improvements	November-2016	November-2026	2.27%		9,605,000
Public Improvements	November-2017	November-2028	2.19%		6,575,000
Public Improvements	November-2018	November-2033	3.14%		6,615,000
Public Improvements (Refunding Bond)	November-2019	November-2027	4.39%		3,976,183
Public Improvements	November-2019	November-2037	2.33%		22,973,235
Serial Bonds: County				\$	95,973,327
Serial Bonds: UTASC					
Tobacco Bonds	September-2016	December-2034	2.00-6.75%		30,255,000
Tobacco Bonds	November-2005	December-2027	6.00-7.85%		4,484,688
Serial Bonds: UTASC				\$	34,739,688
Total Serial Bonds: County				\$	130,713,015
Serial Bonds: UCCC					
Public Improvements (Refunding Bond)	March-2015	November-2023	3.67%		484,191
Public Improvements	November-2016	November-2026	1.90%		126,900
Public Improvements (Refunding Bond)	November-2019	November-2027	4.39%		743,817
Total Serial Bonds: UCCC				\$	1,354,908
Total Serial Bonds per Long-Term Debt:				\$	132,067,923

STATEMENT OF DEBT

			MATURITY	INTEREST	PRINCIPAL
DEBT OUTSTANDING	PROJECT #	ISSUE DATE	DATE	RATE	OUTSTANDING
Bond Anticipation Notes:					
South Putt Corners Road	336	November-2019	November-2020	1.75%	803,000
HVAC Weatherization Various Cnty Bldgs	392-402	November-2019	November-2020	1.75%	962,000
Ashokan Rail Trail	459	November-2019	November-2020	1.75%	7,000,000
Reconstruction of Various Roads	463	November-2019	November-2020	1.75%	220,000
UCCC Technology Upgrade	481	November-2019	November-2020	1.75%	50,000
Public Safety Training Center	483	November-2019	November-2020	1.75%	6,877,855
Public Safety Enterprise Software	487	November-2019	November-2020	1.75%	3,000,000
Reconstruction of Various Roads	497	November-2019	November-2020	1.75%	300,000
New Paltz Road Realignment	501	November-2019	November-2020	1.75%	320,000
DPW Admin Bldg Renovations	502	November-2019	November-2020	1.75%	148,000
Wolven Bridge Replacement	505	November-2019	November-2020	1.75%	50,000
Lucas Ave Shoulder Improvements	506	November-2019	November-2020	1.75%	288,000
Replacement of Roofs	509	November-2019	November-2020	1.75%	1,250,000
Rehabilitation of Donahue Bridge	510	November-2019	November-2020	1.75%	200,000
Mass Transit Buses	514	November-2019	November-2020	1.75%	500,000
UCLEC Energy Project	519	November-2019	November-2020	1.75%	300,000
Highway Safety Program	520	November-2019	November-2020	1.75%	400,000
Reconstruction of Various Roads	526	November-2019	November-2020	1.75%	425,000
Veterans Cemetery Renovations	528	November-2019	November-2020	1.75%	100,000
Mass Transit Buses	529	November-2019	November-2020	1.75%	450,000
Stone House Bridge Replacement	530	November-2019	November-2020	1.75%	200,000
Stone Arch Bridge Replacement	531	November-2019	November-2020	1.75%	235,000
Enderly Bridge Replacement	532	November-2019	November-2020	1.75%	75,000
Maltby Hollow Bridge Replacement	533	November-2019	November-2020	1.75%	100,000
Reconstruction of Various Roads	534	November-2019	November-2020	1.75%	425,000
Body Camera Purchase	535	November-2019	November-2020	1.75%	275,000
County Fleet Vehicles	537	November-2019	November-2020	1.75%	805,000
Purchase Highway Equipment	538	November-2019	November-2020	1.75%	2,545,000
Shawangunk Kill Bridge Replacement	539	November-2019	November-2020	1.75%	595,000
Old Tongore Road Slope Stabilization	543	November-2019	November-2020	1.75%	532,000
Total Bond Anticipation Notes:					\$ 29,430,855
TOTAL DEBT OUTSTANDING: (Includes Tobacco Debt of \$34,739,688)					\$ 161,498,778

DEBT AUTHORIZED AND UNISSUED

AUTHORIZED/UNISSUED	PROJECT NUMBER	AUTHORIZATION MONTH	Beginning Balance	AUTHORIZED AMOUNT UNISSUED
Tongore Bridge	261	Feb. 2017	7,777	7,777
Rail Trail Connector	334	Mar. 2010, Aug. 2014, Jun. 2018	44,144	44,144
ADA Compliance Projects	345-351	Sept. 2017	378,555	378,555
Sundown Bridge	390	Apr. 2013, Feb. 2019	970,000	970,000
Varous County Buildings - HVAC Weatherization Perrine's Bridge Restoration	392-402 452	Aug. 2015 Apr. 2015	2,500,000 350,000	2,500,000 350,000
Ashokan Rail Trail Project	459	Jul. 2018, Oct. 2018	6,046,191	5,417,019
SUNY Ulster Furniture	465	Jan. 2016	55,090	43,931
SUNY Ulster Gym Wall Replacement	466	Jan. 2016, Jun. 2019	405,807	405,807
SUNY Ulster Vanerlyn Pedestrian Bridge Construction	468	Jan. 2016, Jun. 2019	266,290	191,915
SUNY Ulster Water Supply Extenstion Project	469	Jan. 2016	521,699	360,668
Slope Analysis & Stabilization	475	Mar. 2016, Apr. 2018, Oct. 2018, Dec. 2019	883,730	883,730
Midtown Linear Park	479	Dec. 2017 Jul. 2016	142,040	105,162
UCCC Technology Facility Upgrades Countywide Radio System	481 482	Aug. 2016, Mar. 2019, Dec. 2019, Feb. 2020	115,334 9,467,721	107,509 10,030,992
Fire Training Center	483	Aug. 2016, Mar. 2019, Dec. 2019, 1 eb. 2020 Aug. 2016, Oct. 2018, Dec. 2018, Jul. 2019	6,877,855	4,713,126
UCCC Water Storage Tank Replacement	485	Oct. 2016, Dec. 2019	515,226	515,226
UCCC Window Replacement Project	486	Oct. 2016, Sept. 2019	1,120,000	1,120,000
Public Safety Enterprise Software	487	Dec. 2016	3,000,000	3,000,000
UCCC Dewitt Library Roof Replacement	489	Dec. 2016, Jun. 2019, Aug. 2019	1,753,125	1,753,125
UCCC Facility Master Plan	491	Sept. 2018	285,000	285,000
UCCC Door Replacement Plan	493	Sept. 2018	612,000	612,000
Golden Hill Water Tower	495	Mar. 2017	640,640	640,640
Public Works Admin. Building Renovations Wolven Bridge	502 505	Mar. 2017 Jul. 2017, Apr. 2018, Sept. 2018	148,000 222,781	148,000 222,781
Fantinekill Bridge Replacement	508	Jul. 2017, Apr. 2018, Sept. 2018 Jul. 2017, May 2018, Sept. 2018	223,556	198,805
UCAT Equipment & Facility Upgrades	513	Dec. 2017, Nay 2010, Gept. 2010	935,944	697,883
Mass Transit Buses	514	Dec. 2017	1,142,081	1,142,081
UCLEC Energy Upgrades	519	Mar. 2018, Sept. 2018, Jun. 2019, Feb. 2020	455,500	383,500
Highway Safety Program	520	Mar. 2018	400,000	400,000
UCCC Burroughs Renovations	524	Mar. 2018	440,178	440,178
UCCC Classroom Renovations	527	Jun. 2018	435,284	435,284
Veterans' Cemetary Mass Transit Buses	528 529	Oct. 2018, Aug. 2019, May 2020	152,000	170,400
Stone Arch Bridge	529	Dec. 2018, Nov. 2019 Mar. 2019, Sept. 2019	2,508,939 242,000	2,243,439 242,000
Enderly Bridge	532	Mar. 2019	108,000	108,000
Maltby Hollow Bridge Replacement	533	Mar. 2019	40,000	40,000
Body Camera Purchase	535	Apr. 2019	251,076	251,076
Purchase of County Fleet Vehicles	537	Apr. 2019	805,000	805,000
Highway and Bridge Equipment Purchase	538	Apr. 2019	2,545,000	2,545,000
Shawangunk Kill Bridge Rehab	539	Apr. 2019	595,000	429,591
Samsonville Road Culvert UCCC Facilities Equipment	540 541	Apr. 2019 Jun. 2019	550,000 11,344	550,000 11,344
UCCC HVAC Upgrades	542	Jul. 2019 Jul. 2019	200,000	200,000
UCCC Furniture Replacement	545	Jun. 2019	300,000	300,000
UCCC Technology Upgrades	546	Jun,. 2019	250,009	241,001
Bushkill Bridge Improvement	547	Jul. 2019	200,000	200,000
DSS Basement Restoration	548	Oct. 2019	31,000	31,000
HVAC Replacment - IS	549	Oct. 2019	74,600	74,600
County Fairgrounds Improvements	550	Aug. 2019, Mar. 2020	90,000	118,400
Creekside Drive Road Settlement UCCC-KCSU Roof Safety Imporovement	551 552	Aug. 2019 Oct. 2019	360,000 90,000	360,000 90,000
River Road Drainage Project	552	Nov. 2019	560,000	560,000
Relocation of Various Departments	556	Feb. 2020	- 300,000	165,000
Card Readers for Substations	558	Feb. 2020	-	44,000
Bridge Flag Response	559	Feb. 2020	-	100,000
DPW Large Culvert Inspections	560	Feb. 2020	-	48,000
Floyd Ackert Bridge	561	Feb. 2020	-	175,000
Various Embankment Repairs	562	Feb. 2020	-	153,000
Various Roads Pavement Preserve	563	Feb. 2020	-	650,000
Crawford Brdige Replacement Fox Hollow Bridge Replacement	565 566	Mar. 2020 Mar. 2020	-	195,000 195,000
Sheriff Rapid Response Vessel	567	Mar. 2020 Mar. 2020	-	467,588
Electric Bus Charging Infrastructure	568	Mar. 2020	-	256,606
Sheriff Live Scan Upgrade	571	Jun. 2020	-	175,000
Wittenberg Road Culvert	572	Jul. 2020	-	62,000
UCAT Rooftop Solar Installation	574	Sept. 2020	-	100,000
TOTAL SERIAL BONDS/BANS				\$ 50,861,883

DEBT AUTHORIZED AND UNISSUED

SERIAL BONDS	PROJECT	AUTHORIZATION	Beginning	AUTHORIZED
AUTHORIZED/UNISSUED	NUMBER	MONTH	Balance	AMOUNT UNISSUED
REVENUE ANTICIPATION NOTES				
Sales and Compensating Use Taxes		Jan. 2020		15,000,000
TOTAL DEVENUE ANTIQUDATION NOTES				45.000.000
TOTAL REVENUE ANTICIPATION NOTES				\$ 15,000,000
TAX ANTICIPATION NOTES				
Real Property Taxes (2020)		Jan. 2020		20,000,000
				, ,
TOTAL TAX ANTICIPATION NOTES				\$ 20,000,000
TOTAL DEBT AUTHORIZED AND UNISSUED:				\$ 85,861,883



Project Name: Department of Public Works Central Auto Vehicles

Project Name.

Project Type: Equipment
Project Purpose: Useful Life
New (Y/N) N
Routine (Y/N): Y
Estimated Start Date: 01/2021

Estimated Completion Date: 12/2023 Estimated Total Cost: \$1,603,000

Project Description

Replacement of county fleet vehicles on a scheduled basis. This project is established on an annual basis with a new corresponding Capital Project number set annually. In 2021, 5 DSS Vehicles, 2 Veteran Agency Vans, 10 Sheriff Patrol Vehicles, 2 Arson Task Force Vans and 1 Buildings and Grounds Van.

Project Detail and Status

These vehicles will replace aging vehicles (ranging from 10 to 15 years old) in the County's fleet. Central Auto will purchase these vehicles according to the 5 year plan to replace old, high mileage automobiles that are breaking down on a regular basis. This is a block program capital, new capital project numbers will be established every year.

I	Phase Description			Start Date	Completion Date	Cost
Design						
Construction						
Acquisition	Acquisition			1/2021	12/2023	\$ 1,603,000
	Total Cost					\$ 1,603,000
	Summary					
	Prior Years					
	2021					\$ 1,097,000
	2022					\$ 292,000
	2023					\$ 214,000
	2024					
	2025					
	2026					
	After 2026					
	Total Cost (must be	the sam	ne as total of	phases abo	ve)	\$ 1,603,000

Costs	
Capital Fund	\$ 1,603,000
Operating Budget	-
Other	-
Total	\$ 1,603,000

Funding						
Federal	\$	-				
State		-				
Operating Budget		-				
Other		-				
Total Funded Unfunded County Share	1,6	603,000				
Total	\$ 1,6	603,000				

GOVERNMENT



G E N E R A L

GOVERNMENT

Information Services

Information Services Technology Upgrade

Project Type: Infrastructure
Project Purpose: Useful Life

New (Y/N) Y
Routine (Y/N): N
Estimated Start Date: 03/2021
Estimated Completion Date: 12/2021
Estimated Total Cost: \$785,668

Project Description

Project Name:

The purpose of this project is to replace obsolete network infrastructure for the County. This involves the replacement of the network switches that have reached end of support. This project was part of the 2020-2025 Capital Improvement Program but was postponed due to COVID-19.

Project Detail and Status

This project will upgrade the County's network infrastructure with network equipment that is up-to-date in terms of functionality and manufacturer support.

				Start	Completion		
P	Phase Description		Date	Date	Cost		
Design							
Construction							
Acquisition				3/2021	12/2021	\$	785,668
	Total Cost					\$	785,668
	Summary						
	Prior Years						
	2021					\$	785,668
	2022						
	2023						
	2024						
	2025						
	2026						
	After 2026						
	Total Cost (must be	the same	e as total of p	hases above	•)	\$	785,668

Costs	
Capital Fund	\$ 785,668
Operating Budget	
Other	
Total	\$ 785,668

\$	-
	-
	-
	-
_	785,668
\$	785,668
	\$



E N E R A L

G O V E R N M E Project Name:

Department of Finance

New Tax System Software Upgrade

CP#564

Project Type: Software
Project Purpose: Useful Life
New (Y/N) N

Routine (Y/N): N
Estimated Start Date: 01/2021
Estimated Completion Date: 12/2021
Estimated Total Cost: \$550,000

Project Description

Tax collection system to accommodate Article 11 of the NYS Real Property Tax Law. This project was part of the 2020-2025 Capital Improvement Program but was postponed due to COVID-19.

Project Detail and Status

Replace home-grown tax system, that will no longer be supported by Information Services via the AS400 Mainframe. The new system will be webbased and provide all the same functionality of the current system plus additional services and benefits to both the Finance Department and the public. It will include the maintenance of unpaid taxes, reporting ability required to produce necessary notices to owners, produce listings required by law for advertisement purposes, provide the ability to create installment plans and contracts; and record payments made in person, via mail, as well as online.

1	Phase Description			Start Date	Completion Date	Cost
Design	•					
Construction						
Acquisition				1/2021	12/2021	\$ 550,000
•	Total Cost					\$ 550,000
	Summary					
	Prior Years					
	2021					\$ 550,000
	2022					
	2023					
	2024					
	2025					
	2026					
	After 2026					
	Total Cost (must be	the same as i	total of pha	ses above	.)	\$ 550,000

Costs	
Capital Fund	\$ 550,000
Operating Budget	
Other	
Total	\$ 550,000

Funding	
Federal	\$ -
State	-
Operating Budget	-
Other	-
Total Funded Unfunded County Share	 550,000
Total	\$ 550,000



GENERAL GOVERNMENT

Information Services
Project Name: Personal Computer Replacements

Project Type: Technology Project Purpose: Useful Life

New (Y/N) Y
Routine (Y/N): N
Estimated Start Date: 03/2021
Estimated Completion Date: 12/2021
Estimated Total Cost: \$185,056

Project Description

The purpose of this project is to replace the desktop computers and monitors at the Sheriff's Office that have become obsolete as well as those throughout other County departments.

Project Detail and Status

This project will replace 175 of the Windows 7 desktop computers at the Sheriff's Office (125) and other County departments (50) with new hardware that will support the Windows 10 operating system and thereby avoid the need to pay for extended Microsoft support for Windows 7 security updates.

				Start	Completion	
P	Phase Description			Date	Date	Cost
Design						
Construction						
Acquisition				3/2021	12/2021	\$ 185,056
	Total Cost					\$ 185,056
	Summary					
	Prior Years					
	2021					\$ 185,056
	2022					
	2023					
	2024					
	2025					
	2026					
	After 2026					
	Total Cost (must be	the same	as total of pho	ases above)	\$ 185,056

Costs	
Capital Fund	\$ 185,056
Operating Budget	
Other	
Total	\$ 185,056

Funding	
Federal	\$ -
State	-
Operating Budget	-
Other	-
Total Funded Unfunded County Share Total	\$ 185,056 185,056



Department of Public Works - Buildings & Grounds

Project Name: Card Readers for Sub Stations CP #558

Project Type: Infrastructure
Project Purpose: Facility Improvement

New (Y/N)NRoutine (Y/N):NEstimated Start Date:01/2020Estimated Completion Date:12/2021Estimated Total Cost:\$44,000

Project Description

Install card readers to 11 Highways & Bridges sub-stations and one DPW warehouse.

Project Detail and Status

To upgrade security and restrict unauthorized access to tools, equipment and computers.

P	Phase Description			Start Date	Completion Date	Cost
Design						
Construction				1/2020	12/2021	\$ 44,000
Acquisition						
	Total Cost					\$ 44,000
	Summary					
	Prior Years					
	2021					\$ 44,000
	2022					
	2023					
	2024					
	2025					
	2026					
	After 2026					
	Total Cost (must be	the same	e as total of	nhases above)	\$ 44,000

Costs	
Capital Fund	\$ 44,000
Operating Budget	
Other	
Total	\$ 44,000

Funding	
Federal	\$ -
State	-
Operating Budget	-
Other	-
Total Funded	-
Unfunded County Share	 44,000
Total	\$ 44,000



Department of Public Works - Buildings and Grounds

Project Name:

Carr Building Renovations

E N E R A L

GOVERNMENT

Project Type: Facilities
Project Purpose: Useful Life
New (Y/N) N

Routine (Y/N):
Estimated Start Date:
Estimated Completion Date:
10/2023
Estimated Total Cost:
710,700

Project Description

Upgrades to the facility to replace aging systems and address code issues. Potential State funding available for this project.

Project Detail and Status

Replace front entry stairs. Construct new handicap accessible ramp. Repair damaged masonry. Replace interior and exterior lighting with energy efficient light fixtures. Replace existing alarm systems. Replace interior finishes, including; paint, vinyl wall covering, ceilings and carpet. Window glazing and painting. Replace HVAC equipment. Upgrade restrooms. Roofing and flashing repairs / replacement. Structural repairs and improvements to floor system. Potential State grant funding available.

				Start	Completion	
]	Phase Description			Date	Date	Cost
Design				2/2022	10/2023	\$ 76,200
Construction				1/2022	10/2023	\$ 634,500
Acquisition						
	Total Cost					\$ 710,700
	Summary					
	Prior Years					
	2021					
	2022					\$ 76,200
	2023					\$ 634,500
	2024					
	2025					
	2026					
	After 2026					
	Total Cost (must b	e the same	as total of r	hases abo	ve)	\$ 710,700

Costs	
Capital Fund	\$ 710,700
Operating Budget	-
Other	-
Total	\$ 710,700

Funding		
Federal	\$	-
State		-
Operating Budget		-
Other		-
Total Funded		-
Unfunded County Share	710	,700
Total	\$ 710),700



Department of Public Works - Buildings and Grounds

County Office Building Elevator & Interior Renovations

GOVERNMENT

Project Type: Facilities
Project Purpose: Program/Policy

New (Y/N) N
Routine (Y/N): N
Estimated Start Date: 09/2022
Estimated Completion Date: 12/2024
Estimated Total Cost: \$4,564,032

Project Description

Project Name:

Construct new elevator and rear entrance. Various interior renovations to the Ulster County Office Building.

Project Detail and Status

Construct new elevator (large enough for freight or medical evacuation) and rear entrance. Masonry elevator shaft and curtain wall system to match existing construction. Interior replace and repair front entrance doors, domestic water & drain lines throughout building.

		Start	Completion	
Phase Description		Date	Date	Cost
Construction Management		9/2022	12/2023	\$ 304,268
Design		9/2022	12/2023	\$ 456,403
Construction		8/2023	12/2024	\$ 3,803,361
Acquisition				
Total Cost				\$ 4,564,032
Summary				
2021				
2022				\$ 456,403
2023				\$ 3,207,629
2024				\$ 900,000
2025				
2026				
After 2026				
After 2025				
Total Cost (must i	be the same as total of	phases above)	\$ 4,564,032

Costs	
Capital Fund	\$ 4,564,032
Operating Budget	-
Other	-
Total	\$ 4,564,032

Funding		
Federal	\$	-
State		-
Operating Budget		-
Other		-
Total Funded Unfunded County Share Total	4,56 \$ 4,56	4,032 4,032



G O V E R N M E

Department of Public Works - Buildings and Grounds

Courthouse Fascia, Exterior Repairs & Roof Replacement

Project Type: Facilities
Project Purpose: Useful Life
New (Y/N) N

Rew (Y/N) N
Routine (Y/N): N
Estimated Start Date: 01/2021
Estimated Completion Date: 12/2022
Estimated Total Cost: \$5,000,000

Project Description

Project Name:

Repair architectural metal fascia to preserve historic building and increase energy efficiency. Correct site deficiencies and building envelope problems. Replace aging roof systems. Remove and reset existing bluestone stairs (front). Stairs are collapsing causing a safety hazard. Stairs are also the emergency evacuation exit for the first floor.

Project Detail and Status

Architectural metal fascia at annex has deteriorated allowing water entry to interior section of structure. Repair, seal & paint fascia. Replace EPDM lining at built-in gutter, improve landscaping and lighting, replace existing single pane windows, replace Wall St. sewer service, reconstruct exterior stairs, provide overall site improvements. This project will increase energy efficiency and reduce maintenance costs. Replacement of roof at all areas. Existing roofing systems were installed in 1991 - 1993. Install safety systems for roof maintenance workers. Prepare and paint cupola. Potential grant funding available for solar infrastructure development.

				Start	Completion	
P	hase Description			Date	Date	Cost
Arch&Eng./C	onstruction					
Management				1/2021	12/2022	\$ 592,375
Construction				11/2021	12/2022	\$ 4,407,625
Acquisition						
	Total Cost					\$ 5,000,000
	Summary					
	Prior Years					
	2021					\$ 2,500,000
	2022					\$ 2,500,000
	2023					
	2024					
	2025					
	2026					
	After 2026					
	Total Cost (must be	the same	e as total of pl	ases above	.)	\$ 5,000,000

Costs	
Capital Fund	\$ 5,000,000
Operating Budget	-
Other	-
Total	\$ 5,000,000

Funding				
Federal	\$	-		
State		-		
Operating Budget		-		
Other		-		
Total Funded Unfunded County Share		- 0,000		
Total	\$ 5,00	0,000		



Department of Public Works - Buildings and Grounds

GOVERNMENT

Project Name: Fairground Improvements CP #550

Project Type: Facilities
Project Purpose: Useful Life
New (Y/N) N

Routine (Y/N): N
Estimated Start Date: 09/2019
Estimated Completion Date: 08/2022
Estimated Total Cost: \$1,205,680

Project Description

Upgrade domestic water and electrical systems. Install sanitary waste collection station. Potential State funding available.

Project Detail and Status

Replace existing domestic water supply system, including building, pumps, storage tanks, controls, chlorination system and distribution piping. Install new domestic water supply main to the west side of Libertyville Rd., including; distribution piping and fixtures. Install new sanitary waste collection stations to collect waste from motorhomes and travel trailers. Upgrade portions of the electrical system, including; panels, distribution, power and lighting.

			Start	Completion		
Phase Description		Date	Date	Cost		
Design			9/2019	8/2021	\$	129,180
Construction			11/2019	8/2022	\$	1,076,500
Acquisition						
	Total Cost				\$	1,205,680
	Summary					
	Prior Years				\$	118,400
	2021				\$	880,680
	2022				\$	206,600
	2023					
	2024					
	2025					
	2026					
	After 2026					
	Total Cost (must be	the same as total of	phases above)	\$	1,205,680

Costs	ş
Capital Fund	\$ 1,205,680
Operating Budget	=
Other	-
Total	\$ 1,205,680

Funding		
Federal	\$	1
State		-
Operating Budget		-
Other		-
Total Funded Unfunded County Share	1,20	-
Total	\$ 1,20	,



E N E R

G O V E R N M

Department of Public Works - Buildings and Grounds

Project Name: Golden Hill Water Tanks CP #495

Project Type: Facilities
Project Purpose: Useful Life
New (Y/N) N
Routine (Y/N): N
Estimated Start Date: 01/2017
Estimated Completion Date: 12/2022
Estimated Total Cost: \$1,100,000

Project Description

After an interior inspection of the Water Tank and based off of design cost estimates it is recommend the County pursue with a full replacement of the Golden Hill Water Tower. The tower will be replaced with a new glass lined tower which will require minimum prevantative maintenance over the next 50 years.

Project Detail and Status

The tank is 48 years old with a life expectency of 50 years. It is more cost effective to construct a new tank while the existing tank is operational than allocating funds for exterior and interior painting every 15 years. Interior painting would require a full shutdown for sandblasting and the rental of a temporary tank. The current capital is established for \$640,640 for safety upgrades and improvements. The funds that have not been spent will be reallocated to the replacement of the tank. There is grant funding available for a potential offset of up to 60%. In addition, the remaining expenses will be distrubted based off of the Golden Hill Decleration of Reciprocal Easements.

		Start	Completion		
Phase Description		Date	Date		Cost
Design/ Construction Management		1/2017	12/2021	\$	125,000
Construction		4/2017	12/2021	\$	975,000
		4/201/	12/2022	Ф	973,000
Acquisition					
Total Cost				\$	1,100,000
Summary					
Prior Years				\$	45,455
2021				\$	125,000
2022				\$	929,545
2023					
2024					
2025					
2026					
After 2026					
Total Cost (must be	the same as total of p	hases above	?)	\$	1,100,000

Costs	3
Capital Fund	\$ 1,100,000
Operating Budget	-
Other	=
Total	\$ 1,100,000
	

Funding						
Federal	\$	660,000				
State		-				
Operating Budget		-				
Other		242,000				
Total Funded		902,000				
Unfunded County Share		198,000				
Total	\$	1,100,000				



G O V E R N M E

Department of Public Works - Buildings and Grounds

Project Name: HVAC/Weatherization Various Buildings

Project Type: Facilities
Project Purpose: Useful Life
New (Y/N) Y
Routine (Y/N): N
Estimated Start Date: 01/2021

Estimated Completion Date: 12/2026 Estimated Total Cost: \$2,550,000

Project Description

Implement recommendations of the Climate Action plan in conjunction with routine replacement of HVAC/Weatheriztion improvements. The type of replacement / repair will vary depending on the building(s) renovated. Previous Capital Projects for HVAC work are listed under Capital Project # 394-402.

Project Detail and Status

This project will decrease both operation and maintenance costs through implementation of the recommendations resulting in energy efficiency and conservation. Early estimated work for this project in 2021 includes the replacement of HVAC units at the County Court House, County Office Building, Information Services, 1 Pearl Street, and 17 Pearl Street. This is a block program capital, new capital projects are established every year to fund this.

				Start	Completion	
Phase Description		Date	Date	Cost		
Design/Construction Management		1/2021	12/2026	\$ 250,000		
Construction				1/2021	12/2026	\$ 2,300,000
Acquisition						
	Total Cost					\$ 2,550,000
	Summary					
	Prior Years					
	2021					\$ 800,000
	2022					\$ 450,000
	2023					\$ 400,000
	2024					\$ 300,000
	2025					\$ 300,000
	2026					\$ 300,000
	After 2026					
	Total Cost (must be	the same as to	otal of pha	ises above	2)	\$ 2,550,000

Costs	s
Capital Fund	\$ 2,550,000
Operating Budget	=
Other	-
Total	\$ 2,550,000
	·

Funding		
Federal	\$	-
State		-
Operating Budget		-
Other		-
Total Funded		_
Unfunded County Share	2,55	0,000
Total	\$ 2,55	0,000
		·



Department of Public Works - Buildings and Grounds

GOVERNMENT

Project Name: Parking Lot Kiosks

Project Type: Equipment
Project Purpose: Program/Policy

New (Y/N)YRoutine (Y/N):NEstimated Start Date:04/2021Estimated Completion Date:12/2021Estimated Total Cost:\$30,000

Project Description

Acquisition and installation of parking lot kiosks at "up town" parking lots for county owned buildings in the City of Kingston.

Project Detail and Status

This project would acquire and install parking lot kiosks at the County Office building for automated collection of funds for the use of public county parking spots.

PI	hase Description			Start Date	Completion Date	Cost
Design						
Construction						
Acquisition				4/2021	12/2021	\$ 30,000
•	Total Cost					\$ 30,000
	Summary					
	Prior Years					
	2021					\$ 30,000
	2022					
	2023					
	2024					
	2025					
	2026					
	After 2026					
	Total Cost (must be	the same	e as total a	f phases above)	\$ 30,000

Costs	
Capital Fund	\$ 30,000
Operating Budget	
Other	
Total	\$ 30,000

Funding	
Federal	\$
State	-
Operating Budget	-
Other	-
Total Funded	-
Unfunded County Share	 30,000
Total	\$ 30,000



Department of Public Works - Buildings and Grounds

G E N E R A L

 \mathbf{G}

E R N E N T

Perrine's Bridge Restoration

Project Type: Facilities
Project Purpose: Useful Life
New (Y/N) N
Routine (Y/N): N

Estimated Start Date: 07/2023
Estimated Completion Date: 12/2024
Estimated Total Cost: \$1,350,000

Project Description

Project Name:

Repair historic covered bridge over the Wallkill River in the Town of Esopus on State Route 213. Potential New York State Funding available.

Project Detail and Status

Restoration of deteriorating stone abutments. Slope stabilization at abutments. Repairs/replacement of deteriorated wooden structural members.

				Start	Completion	
Phase Description		Date	Date	Cost		
Design				7/2023	12/2024	\$ 150,000
Construction				9/2023	12/2024	\$ 1,200,000
Acquisition						
	Total Cost					\$ 1,350,000
	Summary					
	Prior Years					
	2021					
	2022					
	2023					\$ 150,000
	2024					\$ 1,200,000
	2025					
	2026					
	After 2026					
	Total Cost (must b	e the same	as total of pho	ases above)	\$ 1,350,000

Costs	
Capital Fund	\$ 1,350,000
Operating Budget	-
Other	-
Total	\$ 1,350,000

Funding		
Federal	\$	-
State		-
Operating Budget		-
Other		-
Total Funded		-
Unfunded County Share	1,35	0,000
Total	\$ 1,35	0,000
	-	



G E N E R A L

G O V E R N M E N T

Department of Public Works - Buildings and Grounds

Quarry Complex Renovations

Project Type: Facilities
Project Purpose: Useful Life
New (Y/N) N

Routine (Y/N): N
Estimated Start Date: 01/2022
Estimated Completion Date: 12/2024
Estimated Total Cost: \$819,280

Project Description

Project Name:

Renovation of deteriorated garages in the Quarry Complex for improved employee safety and operating efficiency.

Project Detail and Status

Upgrade electrical systems and perform interior and exterior painting. Work with the Safety Department to determine if new or replacement fire alarm systems are required. Perform cosmetic renovations as required.

			Start	Completion	
Phase Description		Date	Date	Cost	
Design			1/2022	12/2024	\$ 87,780
Construction			6/2022	12/2024	\$ 731,500
Acquisition					
	Total Cost				\$ 819,280
	Summary				
	Prior Years				
	2021				
	2022				\$ 350,000
	2023				\$ 369,280
	2024				\$ 100,000
	2025				
	2026				
	After 2026				
	Total Cost (must be	e the same as total o	f phases abo	ve)	\$ 819,280

Costs	
Capital Fund	\$ 819,280
Operating Budget	=
Other	-
Total	\$ 819,280

Funding				
Federal	\$	-		
State		-		
Operating Budget		-		
Other		-		
Total Funded				
Unfunded County Share	819	,280		
Total	\$ 819	,280		



Department of Public Works

G E N E R A L

GOVERNMENT

Project Name: **Reconstruction of Various Parking Lots**

Transportation Infrastructure

Project Type: Project Purpose: Useful Life

New (Y/N) N Routine (Y/N): Y Estimated Start Date: 01/2022 Estimated Completion Date: 12/2024 Estimated Total Cost: \$864,000

Project Description

Reconstruction of Various County owned parking lots.

Project Detail and Status

Various County owned parking lots are in need of reconstruction. Improvements to the underground storm sewer systems and the addition of green infrastructure practices will also be considered with this capital project. This is a block program capital, new capital projects are established every year to fund this.

			Start	Completion	
1	Phase Description		Date	Date	Cost
Construction			1/2022	12/2024	\$ 864,000
Acquisition					
	Total Cost				\$ 864,000
	Summary				
	Prior Years				
	2021				
	2022				\$ 305,000
	2023				\$ 208,000
	2024				\$ 351,000
	2025				
	2026				
	After 2026				
	Total Cost (must be th	e same as total of	phases al	bove)	\$ 864,000

Costs	
Capital Fund	\$ 864,000
Operating Budget	-
Other	-
Total	\$ 864,000

Funding	
Federal	\$ -
State	-
Operating Budget	-
Other	-
Total Funded	
Unfunded County Share	864,000
Total	\$ 864,000



Department of Public Works - Buildings and Grounds

G E N E R A L

GOVERNMENT

Project Name: Records Storage Building

Project Type: Facilities
Project Purpose: Useful Life

New (Y/N) N
Routine (Y/N): Y
Estimated Start Date: 06/2021
Estimated Completion Date: 12/2022
Estimated Total Cost: \$234,080

Project Description

Exterior repairs / coating of wall finishes and sealants. Improve site and building signage. Upgrade / replace alarm systems. Install additional exterior lighting. Replace heatpump units. Potential State Education Department Archives funding available for this project.

Project Detail and Status

Project to include renovation of exterior finishes, update signage, update alarm systems. Install additional exterior lighting. Replace heatpump unit.

				Start	Completion	
l I	Phase Description			Date	Date	Cost
Design	<u>-</u>			6/2021	12/2022	\$ 25,080
Construction				3/2022	12/2022	\$ 209,000
Acquisition						
	Total Cost					\$ 234,080
	Summary					
	Prior Years					
	2021					\$ 25,080
	2022					\$ 209,000
	2023					
	2024					
	2025					
	2026					
	After 2026					
	Total Cost (must b	e the sam	e as total of	phases abo	ve)	\$ 234,080

Costs	
Capital Fund	\$ 234,080
Operating Budget	=
Other	-
Total	\$ 234,080

Funding		
Federal	\$	-
State		-
Operating Budget		-
Other		-
Total Funded		_
Unfunded County Share	234,08	80
Total	\$ 234,08	80

GOVERNMENT



Department of Public Works - Buildings &

Grounds Relocation of Various Departments

Relocation of Various Departments CP#556

Project Type: Infrastructure
Project Purpose: General Government

New (Y/N) N
Routine (Y/N): N
Estimated Start Date: 01/2020
Estimated Completion Date: 06/2023
Estimated Total Cost: \$3,000,000

Project Description

Project Name:

This project will move several large county departments to various underutilized space through-out the county, maximizing the use of county-owned properties and reducing the reliance on rental space.

Project Detail and Status

A number of county departments are currently housed in space that is not ideal for their operations. This project will allow departments to move to more optimal space, allowing for exisiting space to be updated and upgraded for use by other county departments. Additionally, some departments currently located in rented office space will be relocated to county owned space.

				Start	Completion		
Phase Description		Date	Date	Cost			
Design			1/2020	6/2021	\$	250,000	
Construction				1/2020	6/2023	\$	2,750,000
Acquisition							
	Total Cost					\$	3,000,000
	Summary						
	Prior Years					\$	165,000
	2021					\$	835,000
	2022					\$	1,500,000
	2023					\$	500,000
	2024						
	2025						
	2026						
	After 2026						
	Total Cost (must be	the same	as total of n	hases above)	\$	3,000,000

Costs	\$
Capital Fund	\$ 3,000,000
Operating Budget	
Other	
Total	\$ 3,000,000

Funding	
Federal	\$ -
State	-
Operating Budget	-
Other	-
Total Funded	
Unfunded County Share	3,000,000
Total	\$ 3,000,000



GOVERNMENT

Department of Public Works - Buildings and Grounds

Project Name: Roof Replacement Program

Project Type: Facilities
Project Purpose: Useful Life

New (Y/N) N
Routine (Y/N): N
Estimated Start Date: 04/2021
Estimated Completion Date: 12/2024
Estimated Total Cost: \$10,000,000

Project Description

Replacement of aging roof systems at UCLEC, Development Court Office Building (DSS), Ulster County Office Building, Records Building, and the Golden Hill office building.

Project Detail and Status

This project includes replacing the aging roof systems that are reaching the end of their useful life, including: Golden Hill office building, Records Storage Building, Development Court office building (DSS only), Ulster County Office Building, Community Corrections and UCLEC. This work is to be done in conjunction with a rooftop solar feasability study that is to be performed by the county. This is a block program capital, new capital projects are established every year to fund this.

			Start	Completion		
Phase Description		Date	Date	Cost		
Design			4/2021	12/2024	\$	500,000
Construction			10/2021	12/2024	\$	9,500,000
Acquisition						
	Total Cost				\$	10,000,000
Sum	ımary					
	Prior Years					
	2021				\$	1,000,000
	2022				\$	5,000,000
	2023				\$	2,000,000
	2024				\$	2,000,000
	2025					
	2026					
	After 2026					
Tots	al Cost (must be t	he same as total of	phases above)		\$	10,000,000

Costs	S
Capital Fund	\$ 10,000,000
Operating Budget	-
Other	-
Total	\$ 10,000,000

Fund	ing
Federal	\$ -
State	=
Operating Budget	-
Other	-
	<u></u>
Total Funded	-
Unfunded County Shar	
Total	\$ 10,000,000



N E R A L

GOVERNMENT

Department of Public Works - Buildings and Grounds

Project Name: Security Improvements Various Buildings

Project Type: Facilities
Project Purpose: Program/Policy

New (Y/N)NRoutine (Y/N):NEstimated Start Date:01/2022Estimated Completion Date:10/2024Estimated Total Cost:\$950,000

Project Description

The design and installation of security systems and related elements at various county buildings and sites based on recommendations from a security consultant. Building to be included depend on the findings of the security consultant.

Project Detail and Status

Install passive and active security measures at county buildings and sites (parking areas, etc.) including alarms, cameras, electronic access systems, hardware, signage, fences and barriers.

				Start	Completion	
P	hase Description			Date	Date	Cost
Design				1/2022	10/2024	\$ 150,000
Construction				11/2022	10/2024	\$ 800,000
Acquisition						
	Total Cost					\$ 950,000
	Summary					
	Prior Years					
	2021					
	2022					\$ 150,000
	2023					\$ 400,000
	2024					\$ 400,000
	2025					
	2026					
	After 2026					
	Total Cost (must be	the same	e as total of ph	nases above)	•	\$ 950,000

Costs	
Capital Fund	\$ 950,000
Operating Budget	-
Other	-
Total	 950,000

Funding	
Federal	\$ -
State	-
Operating Budget	-
Other	-
Total Funded	-
Unfunded County Share	 950,000
Total	\$ 950,000



G E N E R A L

GOVERNMENT

Department of Public Works - Buildings and Grounds

Project Name:

Sheriff's Department Impound Yard

Project Type: Facilities
Project Purpose: Program/Policy

New (Y/N) N
Routine (Y/N): N
Estimated Start Date: 01/2021
Estimated Completion Date: 08/2021
Estimated Total Cost: \$102,500

Project Description

Construct new impound yard for Sheriff's Post "old jail" demolition.

Project Detail and Status

Constructing an impound yard on property contiguous with Law Enforcement Center property will allow for increased storage, security and facility accreditation. Work to include: grading, paving, fencing and security cameras. Relocation is necessary due to proposed sale of Old Jail site.

			Sta	rt	Completion	
l I	Phase Description		Dat	te	Date	Cost
Design	Design			21	12/2021	\$ 10,000
Construction	Construction			21	8/2021	\$ 92,500
Acquisition						
	Total Cost					\$102,500
	Summary					
	Prior Years					
	2021					\$102,500
	2022					
	2023					
	2024					
	2025					
	2026					
	After 2026					
	Total Cost (must be	the same as tot	al of phases	aboı	ve)	\$102,500

Costs			
Capital Fund			\$ 102,500
Operating Bud		-	
Other		-	
Total			\$ 102,500

Funding				
Federal	\$ -			
State	-			
Operating Budget	-			
Other	-			
Total Funded	=			
Unfunded County Share	102,500			
Total	\$ 102,500			



G E N E R A L

GOVERNMENT

Department of Public Works - Buildings and Grounds
Trudy Resnick Farber Office Building

Repairs

Project Type: Facilities Project Purpose: Program/Policy

New (Y/N) Ν Routine (Y/N): Ν Estimated Start Date: 01/2021 Estimated Completion Date: 10/2023 Estimated Total Cost: \$258,720

Project Description

Project Name:

Limited renovation of Trudy Resnick Farber Office Building.

Project Detail and Status

Building repairs and updates, including; carpet, tile, drywall, masonry, painting, repair pedestrian sidewalk sections, re-point & seal masonry, update fire alarm & suppression systems.

				Start	Completion	
I	Phase Description			Date	Date	Cost
Design				1/2021	10/2023	\$ 27,720
Construction				6/2021	10/2023	\$ 231,000
Acquisition						
_	Total Cost					\$ 258,720
	Summary					
	Prior Years					
	2021					\$ 20,000
	2022					\$ 160,000
	2023					\$ 78,720
	2024					
	2025					
	2026					
	After 2026					
	Total Cost (must be	the san	ne as total o	of phases abo	ve)	\$ 258,720

Costs	
Capital Fund	\$ 258,720
Operating Budget	-
Other	-
Total	\$ 258,720
	-

Funding		
Federal	\$	-
State		-
Operating Budget		-
Other		-
Total Funded		_
Unfunded County Share	258	3,720
Total	\$ 258	3,720



G E N E R A L

GOVERNMENT

Department of Public Works - Buildings & Grounds

Project Name: UCLEC Energy Upgrades CP #519

Project Type: Facilities
Project Purpose: Program/Policy

New (Y/N) N
Routine (Y/N): N
Estimated Start Date: 03/2018
Estimated Completion Date: 12/2021
Estimated Total Cost: \$1,510,000

Project Description

This project includes energy upgrades to the County Law Enforcement Center to reduce carbon emissions and improve energy efficiencies throughout the building.

Project Detail and Status

This project will include further lighting retrofitting to reduce the energy usage at the Law Enforcement Center, will include the purchase and installation of electric car charging stations for a School Resource Officer and other energy upgrades as needed. This project is supported by a New York State Energy Research and Development (NYSERDA) grant.

				Start	Completion	
P	hase Description			Date	Date	Cost
Design				3/2018	5/2019	\$ 200,000
Construction				5/2019	12/2021	\$ 1,310,000
Acquisition						
	Total Cost					\$ 1,510,000
	Summary					
	Prior Years					\$ 510,000
	2021					\$ 1,000,000
	2022					
	2023					
	2024					
	2025					
	2026					
	After 2026					
	Total Cost (must be	the san	ie as total d	of phases above	e)	\$ 1,510,000

Costs	
Capital Fund	\$ 1,510,000
Operating Budget	-
Other	-
Total	\$ 1,510,000

Funding	g
Federal	\$ -
State	-
Operating Budget	-
Other	250,000
Total Funded	250,000
Unfunded County Share	1,260,000
Total	\$ 1,510,000



E N E R A L

G O V E R N M E Department of Public Works - Buildings &

Grounds
UCLEC Fire Alarm & Heating/Cooling

Controls Upgrade

Project Type: Infrastructure
Project Purpose: Useful Life

New (Y/N)NRoutine (Y/N):NEstimated Start Date:01/2021Estimated Completion Date:12/2021Estimated Total Cost:\$600,000

Project Description

Project Name:

The Fire Alarm System, and Heating and Cooling Controls at the Ulster County Law Enforcment Center are reaching the end of their useful life and certain parts are no longer made for each system. Due to this, a replacement of both systems is required in order to maintain safety of both the employees and inmates in the facility.

Project Detail and Status

UCLEC's Fire alarm system will require new components and parts and an electrician to run and upgrade electricity as needed. The Heating and Cooling controls upgrade will be replacing approximately 215 "U-Card" controllers which predominately control the reheats, cabinet heaters and fin tube radiation valves serving various spaces.

]	Phase Description			Start Date	Completion Date	Cost
Design						
Construction				1/2021	12/2021	\$ 600,000
Acquisition						
	Total Cost					\$ 600,000
	Summary					
	Prior Years					
	2021					\$ 600,000
	2022					
	2023					
	2024					
	2025					
	2026					
	After 2026					
	Total Cost (must be	o the sam	e as total a	of phases above	,)	\$ 600,000

Costs	
Capital Fund	\$ 600,000
Operating Budget	
Other	
Total	\$ 600,000

Funding	
Federal	\$ -
State	-
Operating Budget	-
Other	-
Total Funded	-
Unfunded County Share	600,000
Total	\$ 600,000



G E N E R A L

GOVERNMENT

Department of Public Works - Buildings and Grounds

Veterans' Cemetery Renovations

CP#528

Project Type: Facilities
Project Purpose: Program/Policy

New (Y/N) N
Routine (Y/N): N
Estimated Start Date: 05/2019
Estimated Completion Date: 11/2022
Estimated Total Cost: \$890,400

Project Description

Project Name:

Expansion of Veteran Cemetery to continue veteran burials beyond 2022. Project to include design and construction of an expanded cemetery footprint, walkways, hardscaping, committal shelter, water and electrical access at the Ulster County Veteran's Cemetery in New Paltz.

Project Detail and Status

The construction of a open-air pavilion structure with four to six columns blending the feeling of a shelter with the outdoors. The pavilion will provide a covered area with seating for the immediate family of approximately 10 - 20 people and an uncovered hardscape to provide space for approximately 50 additional people. Additionally a hardscape will be provided for an Honor Guard of approximately three to seven members to stand adjacent to the shelter. Project includes SEQR assessment and local board approval steps.

				Start	Completion	
Pha	ase Description			Date	Date	Cost
Design	•			5/2019	12/2019	\$ 170,400
Construction				1/2020	11/2022	\$ 720,000
Acquisition						
•	Total Cost					\$ 890,400
S	Summary					
	Prior Years					\$ 170,400
	2021					
	2022					\$ 720,000
	2023					
	2024					
	2025					
	2026					
	After 2026					
7	Total Cost (must be	the same	as total of	nhases aho	20)	\$ 890,400

Costs		
Capital Fund		\$ 890,400
Operating Bud	dget	-
Other		-
Total		\$ 890,400

\$	-
	-
	-
	-
	- 0,400
\$ 890	,400
	\$ 890 \$ 890



Project Name:

Ulster County Community College
Equipment and Technology
CP #465, 481, 527, 541, 545, 546

Project Type: Facilities
Project Purpose: Useful Life

New (Y/N) N
Routine (Y/N): Y
Estimated Start Date: 01/2018
Estimated Completion Date: 12/2026
Estimated Total Cost: \$4,151,255

Project Description

This project provides funding for the acquisition of technology equipment, laboratory equipment, furniture campus wide (including desks, tables and chairs) and plant operations equipment (including tractor with snow blower and broom attachments, pickup truck(s), and other operations equipment). In addition, this project includes backup server operations for the main campus.

Project Detail and Status

Various campus wide projects to update campus technology, laboratory facilities, classroom and office furniture including desks, chairs and office equipment and plan operations equipment.

			Start	Completion	
P	hase Description		Date	Date	Cost
Design					
Construction					
Acquisition			1/2018	12/2026	\$ 4,151,255
	Total Cost				\$ 4,151,255
	Summary				
	Prior Years				\$ 957,932
	2021				\$ -
	2022				\$ 1,150,000
	2023				\$ 993,323
	2024				\$ 450,000
	2025				\$ 300,000
	2026				\$ 300,000
	After 2026				
	Total Cost (must be	the same as total of phas	ses above)		\$ 4,151,255

Costs	
Capital Fund	\$ 4,151,255
Operating Budget	=
Other	-
Total	\$ 4,151,255

Funding	
Federal	\$ -
State	2,075,627
Operating Budget	-
Other	-
Total Funded	\$2,075,627
Unfunded County Share	\$2,075,628
Total	\$4,151,255



D U C A T I O

Ulster County Community College

Project Name: Facilities Master Plan CP #491

Project Type: Facilities
Project Purpose: Useful Life
New (Y/N) N

Routine (Y/N): N
Estimated Start Date: 01/2019
Estimated Completion Date: 03/2021
Estimated Total Cost: \$285,000

Project Description

In 2020 SUNY Ulster will undergo a needs assessment of their Stone Ridge Campus. This assessment will identify critical infrastructure needs and develop a prioritization list of capital projects to improve the overall condition of campus buildings. After completion of the needs assessment, SUNY Ulster will develop a new Master Plan incorporating the fundings of the needs assessment to develop and prioritize future capital planning.

Project Detail and Status

The Needs Assessment will enable the College to develop a prioritized list of capital projects aimed at improving the overall condition of buildings on campus. This assessment will then be incorporated into an updated Facilities Master Plan to identify the current needs of the College and ensure that the College stays focused on the high priority health, safety and preservation of the facility and facilitate SUNY funding.

				Start	Completion	
F	Phase Description			Date	Date	Cost
Design				1/2019	03/2021	\$ 285,000
Construction						
Acquisition						
	Total Cost					\$ 285,000
	Summary					
	Prior Years					\$ 10,000
	2021					\$ 275,000
	2022					
	2023					
	2024					
	2025					
	2026					
	After 2026					
	Total Cost (must be	the same	e as total of p	phases above	?)	\$ 285,000

Costs	
Capital Fund	\$ 285,000
Operating Budget	-
Other	-
Total	\$ 285,000

Funding	
Federal	\$ -
State	142,500
Operating Budget	-
Other	-
	-
Total Funded	 142,500
Unfunded County Share	142,500
Total	\$ 285,000



Entrance from Old Quad.

Project Name: Ulster County Community College
Infrastructure Improvements
CP #469, 485, 524, 527

Project Type: Facilities
Project Purpose: Useful Life

New (Y/N) N
Routine (Y/N): N
Estimated Start Date: 01/2018
Estimated Completion Date: 12/2026
Estimated Total Cost: \$15,109,169

Project Description

This project provides funding for infrastructure improvements including classroom renovations at various buildings, ADA Compliance upgrades, Water Tank Replacement, the Waterline Extension project, a new water service line evaluation and repair to reduce the number of water main breaks during cold weather.

Project Detail and Status

Various projects to address infrastructure needs campus wide.

				Start	Completion	
Phase	Description			Date	Date	Cost
Design				1/2018	12/2021	\$ 283,217
Construction				4/2019	12/2026	\$ 14,825,952
Acquisition						
	Total Cost					\$ 15,109,169
	Summary					
	Prior Years					\$ 8,685,113
	2021					\$ 944,056
	2022					\$ 3,080,000
	2023					\$ 1,150,000
	2024					\$ 650,000
	2025					\$ 450,000
	2026					\$ 150,000
	After 2026					
	Total Cost (m	ust be th	he same as tota	l of phase	s above)	\$ 15,109,169

Costs	
Capital Fund	\$ 15,109,169
Operating Budget	-
Other	-
Total	\$ 15,109,169

Funding	
Federal	\$ -
State	7,554,585
Operating Budget	-
Other	-
Total Funded	7,554,585
Unfunded County Share	7,554,584
Total	\$ 15,109,169



Project Name:

Ulster County Community College
Roof Replacement and Exterior Site
Work CP #466, 468, 486, 489, 493

Project Type: Facilities
Project Purpose: Useful Life

New (Y/N) N
Routine (Y/N): Y
Estimated Start Date: 01/2018
Estimated Completion Date: 12/2026
Estimated Total Cost: \$16,178,080

Project Description

This project provides funding for necessary exterior building repairs at various buildings. This project will include replacement of the Hardenberg roof, the Senate Gym roof, Vanderlyn Hall roof, Hasbrouck roofs and the Children's Center roof. In addition, this project includes the replacement of various doors and windows throughout the campus.

Project Detail and Status

Various projects to address aging exterior infrastructure at the college campus. These projects will prolong the useful life of various campus buildings and assets and will generate operating budget savings for the College.

			Start	Completion	
Phase Description			Date	Date	Cost
Design			1/2018	12/2026	\$ 616,082
Construction			8/2019	12/2026	\$ 15,561,998
Acquisition					
Total Cos	t				\$ 16,178,080
Summary					
Prior Year	S				\$ 5,580,591
2021					\$ 3,080,409
2022					\$ 3,767,080
2023					\$ 3,100,000
2024					\$ 350,000
2025					\$ 150,000
2026					\$ 150,000
After 2020	5				
Total Cost (n	ust be the	same as total o	f phases above))	\$ 16,178,080

Co	sts	
Capital Fund	\$	16,178,080
Operating Budget		-
Other		-
Total	\$	16,178,080

Funding	
Federal	\$ -
State	8,089,040
Operating Budget	-
Other	-
	-
Total Funded	8,089,040
Unfunded County Share	8,089,040
Total	\$ 16,178,080



Ulster County Community College

Site Work Improvements CP#542

Project Type: Facilities
Project Purpose: Useful Life

New (Y/N)NRoutine (Y/N):YEstimated Start Date:01/2020Estimated Completion Date:12/2026Estimated Total Cost:\$6,275,000

Project Description

Project Name:

This project provides funding for site work and infrastructure improvements; including parking lots, roads, lighting, drainage, sidewalks and curb replacement, and facility improvements. In addition, this project includes a campus wide Energy Audit and HVAC upgrades campus wide.

Project Detail and Status

This project provides funding for site work and infrastructure improvements campus wide.

			Start	Completion	
P	hase Description		Date	Date	Cost
Design	Design			12/2026	\$ 300,000
Construction			1/2021	12/2026	\$ 5,975,000
Acquisition					
	Total Cost				\$ 6,275,000
	Summary				
	Prior Years				
	2021				\$ 1,300,000
	2022				\$ 2,325,000
	2023				\$ 1,650,000
	2024				\$ 450,000
	2025				\$ 350,000
	2026				\$ 200,000
	After 2026				
	Total Cost (must be	e the same as total of pha	ses above)		\$ 6,275,000

Costs	
Capital Fund	\$ 6,275,000
Operating Budget	=
Other	=
Total	\$ 6,275,000

Funding	
Federal	\$ -
State	3,137,500
Operating Budget	-
Other	-
	-
Total Funded	3,137,500
Unfunded County Share	3,137,500
Total	\$ 6,275,000



Environment/DPW - Buildings and

Grounds
Development Court LED Lighting

S E R V I

Retrofit

Project Type: Facilities Project Purpose: Program/Policy

New (Y/N) Y Routine (Y/N): Ν 06/2021 Estimated Start Date: **Estimated Completion Date:** 05/2022 Estimated Total Cost: \$496,303

Project Description

Project Name:

Retrofit approximately 1,300 fixtures at the Department of Social Services Building to LED lamps. Utility energy efficiency rebates available.

The project supports Ulster County Government Operations Climate Action Plan actions BF-2 (Implement lighting controls in County owned buildings) and BF-6 (Complete interior lighting upgrades for 100% of building area)

Project Detail and Status


Detailed design will include optimizing lighting levels for office space and meeting rooms and improving energy saving controls and emergency lighting.

Consistent with its existing Energy Services Master Cost Recovery Agreement with Ulster County, the New York Power Authority (NYPA) will provide turnkey services for the engineering design, materials, and vendor procurement following NYS procurement guidelines. Additionally, NYPA's services will include project management of all facets of the installation of the lighting fixtures. NYPA will engage an engineer of record who will

				Start	Completion		
]	Phase Description			Date	Date	Cost	
Design				6/2021	8/2021	\$	184,303
Construction				8/2021	5/2022	\$	312,000
Acquisition							
	Total Cost					\$	496,303
	Summary						
	Prior Years						
	2021					\$	184,303
	2022					\$	312,000
	2023						
	2024						
	2025						
	2026						
	After 2026						
	Total Cost (must be	e the same	e as total	of phases above	0)	\$	496,303

Costs	
Capital Fund	\$ 496,303
Operating Budget	
Other	
Total	\$ 496,303

Funding	
Federal	
State	
Operating Budget	
Other Utility Rebates	75,000
Serial Bonds Authorized	
Total Funded	75,000
Unfunded County Share	421,303
Total	\$ 496,303



Environment/DPW - Buildings and Grounds

S E R V I C E

Project Name: EV Charging Stations
Project Type: General Government Infrastructure

Project Purpose: Program/Policy

New (Y/N) Y
Routine (Y/N): N
Estimated Start Date: 04/2021
Estimated Completion Date: 12/2021
Estimated Total Cost: \$105,445

Project Description

Install EV charging stations at multiple sites to support fleet operations, workplace and public charging.

Project supports Ulster County Government Operations Climate Action Plan action VF-5: Install additional EV charging stations to support fleet operations.

Project Detail and Status

Proposed sites: UCLEC, DPW heavy vehicle maintenance center (Quarry), DSS, Health Dept., Probation, UCAT, Central Auto, Ashokan Rail Trail Shokan parking. Estimated (36) Level 2 and (3) Level 1 charging ports to be installed. Site prep and installation to be contracted to the extent possible. Rebate funding available for qualifying public and workplace chargers through the NYSERDA Charge Ready NY program.

				Start	Completion	
F	Phase Description			Date	Date	Cost
Design						\$ -
Construction				4/2021	12/2021	\$ 36,500
Acquisition				6/2021	12/2021	\$ 68,945
	Total Cost					
	Summary					
	Prior Years					
	2021					\$ 105,445
	2022					
	2023					
	2024					
	2025					
	2026					
	After 2026					
	Total Cost (must be	the same	e as total of pl	hases above)	\$ 105,445

5,445
- /
5,445

Funding	
Federal	\$ -
State	88,000
Operating Budget	-
Other	-
Total Funded	 88,000
Unfunded County Share	17,445
Total	\$ 105,445
1000	 100,110



Environment/DPW - Buildings and Grounds

S E R V I C E

Project Name: UCAT Rooftop Solar CP #574

Project Type: Facilities
Project Purpose: Program/Policy

New (Y/N)NRoutine (Y/N):NEstimated Start Date:09/2020Estimated Completion Date:09/2022Estimated Total Cost:\$297,000

Project Description

Design and construction of a rooftop solar array at UCAT. Estimated capacity is 90KW DC. Anticipated MW Block incentives from NYSERDA and NYS grant funding.

Project Detail and Status

This project supports both the implementation of the Ulster County Government Operations Climate Action plan and the transit electrification initiative. Annual electricity generation: approximately 115,000 kWh/year.

Consistent with its existing Energy Services Master Cost Recovery Agreement with Ulster County, the New York Power Authority (NYPA) will provide turnkey services for the engineering design, materials, and vendor procurement following NYS procurement guidelines.

				Start	Completion	
F	Phase Description			Date	Date	Cost
Design	Design			9/2020	12/2021	\$ 47,000
Construction				4/2022	9/2022	\$ 250,000
Acquisition						\$ -
	Total Cost					\$ 297,000
	Summary					
	Prior Years					
	2021					\$ 47,000
	2022					\$ 250,000
	2023					
	2024					
	2025					
	2026					
	After 2026					
	Total Cost (must be	the same	e as total of ph	ases above)	\$ 297,000

Costs	
Capital Fund	\$ 297,000
Operating Budget	
Other	
Total	\$ 297,000

Fund	ing
Federal	\$ -
State	131,500
Operating Budget	-
Other	-
Total Funded	131,500
Unfunded County Shar	re <u>165,500</u>
Total	\$ 297,000
	<u> </u>



Emergency Management

Project Name: County Wide Radio System CP #482

Project Type: Technology
Project Purpose: Public Safety

New (Y/N)NRoutine (Y/N):NEstimated Start Date:01/2018Estimated Completion Date:12/2024Estimated Total Cost:\$9,508,067

Project Description

This is a countywide radio system for police, fire and EMS agencies to achieve interoperability and at the same time improve radio coverage. Components of the existing radio system are over 40 years old and provide only limited features. Newer technologies would allow greater functionality. In addition, this project will be used to replace the repeater system with a fully integrated simulcast system for the Common 911 Police Frequency. Currently we operate separately on 3 mountain tops. The dispatcher and officer in the field must select an appropriate tower to transmit on. This is time consuming and often times leads to an officer safety issue. The new system will allow us to transmit off of 6 mountain tops at the same time, increasing our coverage area significantly. The dispatcher and officer in the field will only have to choose one channel which to transmit on, whereby increasing officer safety. This project includes the construction of a new radio tower site off Shear Rd in the Town of Saugerties.

Project Detail and Status

The emergency services community is using an antiquated and fragmented radio system. Implementing an interoperable radio system throughout the entire county would allow for better and more efficient communications on a daily basis, and during large scale events. Aside from achieving interoperability, the overarching need in emergency services is for clear, dependable and accessible radio communications. The current system is archaic, not dependable and has limited coverage. This is a direct safety issue for our first responders, and it hampers their ability to best serve the public. System design is complete, now we need to proceed to construction. This project will also address radio coverage issues in the greater Saugerties area and this site will help eliminate those issues thereby enhancing first responder safety.

				Completion	
F	Phase Description		Start Date	Date	Cost
Design			12/2018	12/2019	250,000
Construction			7/2020	12/2024	8,834,317
Acquisition			1/2018	12/2024	\$ 423,750
	Total Cost				\$ 9,508,067
	Summary				
	Prior Years				\$ 1,033,067
	2021				\$ 2,118,750
	2022				\$ 5,085,000
	2023				\$ 847,500
	2024				\$ 423,750
	2025				
	2026				
	After 2025				
	Total Cost (must be	e the same as total of pha	ses above)		\$ 9,508,067

Cost	s	
Capital Fund	\$ 9,5	508,067
Operating Budget		-
Other		-
Total	\$ 9,5	508,067
		

Funding		
Federal	\$	94,921
State		2,438,785
Operating Budget		-
Other		-
Total Funded		2,533,706
Unfunded County Share		6,974,361
Total	\$	9,508,067
	-	



U B L I C

S A F

Sheriff

Project Name: Rapid Response Vessel CP #567

Project Type: Vehicle

Project Purpose: To replace aged 21 year old patrol boat

New (Y/N) N
Routine (Y/N): N
Estimated Start Date: 09/2019
Estimated Completion Date: 04/2021
Estimated Total Cost: \$467,588

Project Description

The Ulster County Sheriff's Office is requesting funding to assist in obtaining a new rapid response patrol vessel to sustain its maritime safety and security missions the Ulster County Sheriff's Office capable of storing additional CBRNE detection and response equipment, underwater side scan sonar and dive operation support equipment. This is to replace our aging 21 year old, 27 ft boat with a new 36 ft, CBRNE compliant, weather proof cabin with AIS 5000/FLIR for patrol/rescue and infra-structure security for the 72 mile AOR(area of responsibility) on the Hudson River. The patrol area has 4 bridges, the WalkWay Over the Hudson, rail lines on both shores, fuel oil stroage depots and numerous parks, beaches and marinas.

Project Detail and Status

The project is a 75/25 percent matching grant from the FEMA/Homeland Security Port Security Grant FY2019. Of the 25 percent Ulster County will be responsible to pay, 50 percent of that will be reimbursed by the New York State Parks and Recreation Department from their annual Marine Services Reimbursement program. The grant paperwork has been submitted and we are awaiting confirmation of the award. The grant period is from 09/01/2019 through 08/31/2022. Our timeline would be completing plans and starting the build by 12/01/2019 and completion and delivery by 04/01/2021.

]	Phase Description			Start Date	Completion Date	Cost
Design						
Construction						
Acquisition				9/2019	4/2021	\$ 467,588
	Total Cost					\$ 467,588
	Summary					
	Prior Years					\$ 141,211
	2021					\$ 326,377
	2022					\$ -
	2023					\$ -
	2024					
	2025					\$ -
	2026					\$ =
	After 2026					\$ -
	Total Cost (must be	the same	e as total of	nhases above)	\$ 467,588

Costs	
Capital Fund	\$ 467,588
Operating Budget	
Other	
Total	\$ 467,588

	Funding	
Federal	\$	350,691
State		58,448
Operating Budg	et	-
Other		-
Total Funded		409,139
Unfunded Coun	ty Share	58,449
Total	\$	467,588
	·	



Department of Public Works

Project Name: Equipment Replacement - Roads & Bridges

Project Type: Transportation Infrastructure

Project Purpose: Useful Life

 $\begin{array}{lll} \text{New (Y/N)} & \text{N} \\ \text{Routine (Y/N):} & \text{Y} \\ \text{Estimated Start Date:} & 01/2021 \\ \text{Estimated Completion Date:} & 12/2025 \end{array}$

Estimated Total Cost: \$9,345,000

Project Description

Replacement of heavy machinery and vehicles on a scheduled basis for the Highways & Bridges Division. This project is established on an annual basis with a new corresponding Capital Project number set annually.


Project Detail and Status

Vehicles and equipment are past their useful service lives. This program will replace vehicles with very high mileage and equipment that have high hours of use. This is a block program capital, new capital project numbers will be established every year.

				Start	Completion	
]	Phase Description			Date	Date	Cost
Design						
Construction						
Acquisition				1/2021	12/2025	\$ 9,345,000
	Total Cost					\$ 9,345,000
	_					
	Summary					
	Prior Years					
	2021					\$ 2,585,000
	2022					\$ 2,690,000
	2023					\$ 2,000,000
	2024					\$ 1,335,000
	2025					\$ 735,000
	2026					
	After 2026					
	Total Cost (must be	e the sam	e as total of pha	ses above)	\$ 9,345,000

Costs	
Capital Fund	\$ 9,345,000
Operating Budget	-
Other	-
Total	\$ 9,345,000

Funding	
Federal	\$ -
State	-
Operating Budget	-
Other	-
Total Funded	-
Unfunded County Share	 9,345,000
Total	\$ 9,345,000



Department of Public Works - Highway and Bridges

Project Name: Salt Preactiviation System

Project Type: Transportation Infrastructure

Project Purpose: Useful Life

New (Y/N) N
Routine (Y/N): N
Estimated Start Date: 01/2022
Estimated Completion Date: 12/2023
Estimated Total Cost: \$654,431

Project Description

Improve salt efficiency and environmental stewardship. The goal of this project is to reduce salt usage by as much as 30%, while keeping roads safe during winter storms.

Project Detail and Status

Highways & Bridges will manufacture salt water solution to be applied directly to road salt during application to pre-activate salt and reduce salt scatter. The first year is to establish the manufacturing equipment and implement a pilot program for application. The second year is to complete implementation process.

				Start	Completion	
Phase Des	scription			Date	Date	Cost
Equipment				1/2022	12/2023	\$ 654,431
Tot	tal Cost					\$ 654,431
Summa	ry					
Prio	or Years					
	2021					
	2022					\$ 188,031
	2023					\$ 466,400
	2024					
	2025					
	2026					
Aft	er 2026					
Total C	ost (must be the	same as to	otal of pha	ises above)	\$ 654,431

Costs	
Capital Fund	\$ 654,431
Operating Budget	
Other	
Total	\$ 654,431

Funding	
Federal	\$ -
State	-
Operating Budget	-
Other	-
Total Funded	-
Unfunded County Share	654,431
Total	\$ 654,431



Ulster County Transit (UCAT)

Buses Mandatory Replacement

Project Type: Transportation Vehicles

Project Purpose: Useful Life

 $\begin{array}{ll} \text{New (Y/N)} & \text{N} \\ \text{Routine (Y/N):} & \text{Y} \end{array}$

Estimated Start Date: 01/2020
Estimated Completion Date: 12/2026
Estimated Total Cost: \$13,318,296

Project Description

Project Name:

Capital Projects 513 and 529: Replacement of buses as they reach the end of their useful life. This project is established on an annual basis with a new corresponding Capital Project number.

Project Detail and Status

UCAT runs a fleet of 38 buses and logs over 1,000,000 revenue miles per year. In order to maintain safe and functional vehicles and comply with FTA regulations, it is necessary to replace buses once their useful life has been reached. In 2020, UCAT received 4 buses and one purchase order for an additional 3 buses remains open for buses that are due to be delivered by the first half of 2021. UCAT is also finalizing a purchase order for 3 battery-electric buses that will be assigned their own capital project once the RFP process is complete. For future projections beyond 2021, UCAT has held federal funding flat and anticipated no fully state funded buses and included increased local share to reflect replacement needs for the fleet based on current pricing.

I	Phase Description			Start Date	Completion Date	Cost
Design						
Construction						
Acquisition				1/2020	12/2026	\$ 13,318,296
	Total Cost					\$ 13,318,296
	Summary					
	Prior Year					\$ 590,000
	2021					\$ 4,000,480
	2022					\$ 1,405,800
	2023					\$ 1,000,504
	2024					\$ 940,504
	2025					\$ 1,440,504
	2026					\$ 3,940,504
	After 2026					
	Total Cost (must be	the same	as total of ph	ases above)	•	\$ 13,318,296

Cos	ts
Capital Fund	\$ 13,318,296
Operating Budget	-
Other	-
Total	\$ 13,318,296

Funding	
Federal	\$ 10,654,636
State	1,331,830
Operating Budget	-
Other	-
Total Funded	11,986,466
Unfunded County Share	1,331,830
Total	\$ 13,318,296



 $\begin{array}{c} T\\ R\\ A\\ N\\ S\\ P\\ O\\ R\\ T\\ A\\ T\\ I \end{array}$

o N

Department of Public Works - Highway and Bridges

Project Name:

Asphalt Overlay of Various Roads

Project Type: Transportation Infrastructure

Project Purpose: Useful Life

New (Y/N) N
Routine (Y/N): Y
Estimated Start Date: 01/2021
Estimated Completion Date: 12/2024
Estimated Total Cost: \$10,735,690

Project Description

Final overlay coat over various roadways that have been reconstructed between 2018 and 2020, in addition future funds are for roads reconstructed between 2022 and 2023. This is a three year cycle.

Project Detail and Status

Construct the final top course of asphalt on almost 50 miles of recently reconstructed roadway. This is a block program capital every three years a new capital number is established.

			Start	Completion	
P	hase Description		Date	Date	Cost
Design					
Construction			1/2021	12/2024	\$ 10,735,690
Acquisition					
	Total Cost				\$ 10,735,690
	Summary				
	Prior Years				
	2021				\$ 5,130,000
	2022				
	2023				
	2024				\$ 5,605,690
	2025				
	2026				
	After 2026				
	Total Cost (must be	the same as total of	phases abo	ve)	\$ 10,735,690

Costs	
Capital Fund	\$ 10,735,690
Operating Budget	-
Other	=
Total	\$ 10,735,690

Funding		
Federal	\$	-
State		-
Operating Budget		-
Other		-
Total Funded		-
Unfunded County Share		735,690
Total	\$ 10,7	735,690



Department of Public Works - Highway and Bridges

Project Name: Bennett Road Bridge

Project Type: Transportation Infrastructure
Project Purpose: Useful Life

New (Y/N) Y
Routine (Y/N): Y
Estimated Start Date: 03/2021
Estimated Completion Date: 12/2022
Estimated Total Cost: \$250,000

Project Description

The Bennett Road Bridge (BIN 3346430) carries Bennett Road over the Rondout Creek in the Town of Wawarsing. The bridge was closed to traffic in June of 2020 due to a Red Flag received from the NYSDOT inspection for severe deterioration. The detour is approximately 3.6 miles and partially utilizes a narrow Town Road.

Project Detail and Status

Concrete barriers are currently in place to ensure no traffic crosses the bridge. The bridge will either need to be removed and not replaced or removed and replaced. The cost estimate in this capital represents costs for removing the structure. Replacing the structure would add approximately \$4-5M to this capital due to the long bridge span (96 feet).

				Start	Completion	
P	hase Description			Date	Date	Cost
Design				3/2021	12/2021	\$ 50,000
Construction				3/2022	12/2022	\$ 200,000
Acquisition						
	Total Cost					\$ 250,000
	Summary					
	Prior Years					
	2021					\$ 50,000
	2022					\$ 200,000
	2023					
	2024					
	2025					
	2026					
	After 2026					
	Total Cost (must be	the same	as total of pl	ases above)	\$ 250,000

Costs	
Capital Fund	\$ 250,000
Operating Budget	
Other	
Total	\$ 250,000

Funding	
Federal	\$ -
State	-
Operating Budget	-
Other	-
Total Funded Unfunded County Share	 250,000
Total	\$ 250,000



RANSPORTATION

Department of Public Works - Highway and Bridges

Project Name: Bridge Flag Response

Project Type: Transportation Infrastructure

Project Purpose: Useful Life

New (Y/N) N
Routine (Y/N): Y
Estimated Start Date: 1/2021
Estimated Completion Date: 12/2026
Estimated Total Cost: \$814,202

Project Description

Biannual inspections of 158 County owned bridges are administered by NYSDOT. Ulster County DPW receives yellow and red flags as an outcome of some of these inspections which a require response, sometimes an immediate emergency response. This capital sets aside funding in order to make repairs to County Bridges in reponse to inspection findings. These repairs are not large enough in scope to require an individual Capital Project, or may be temporary in order to keep infrastructure functioning until a Capital Project is established.

Project Detail and Status

In 2019, over 30 yellow flags and 1 red flag were received as a result of the NYSDOT biannual bridge inspection program. The number, type and costs of required responses will vary from year to year. The estimated costs after 2021 are based on a 5% increase from year prior for material and inflation costs. This is a bookmark capital and will receive a new capital number every year.

F	Phase Description			Start Date	Completion Date	Cost
Design	•					
Construction				1/2020	12/2026	\$ 814,202
Acquisition						
•	Total Cost					\$ 814,202
	Summary					
	Prior Years					\$ 100,000
	2021					\$ 105,000
	2022					\$ 110,250
	2023					\$ 115,763
	2024					\$ 121,551
	2025					\$ 127,628
	2026					\$ 134,010
	After 2026					
	Total Cost (must b	e the same as	total of pl	hases abov	<i>ie</i>)	\$ 814,202

Costs		
Capital Fund		\$ 814,202
Operating Bud	dget	-
Other		-
Total		\$ 814,202

Funding		
Federal	\$	-
State		-
Operating Budget		-
Other		-
Total Funded Unfunded County Share Total	814 \$ 814	- 1,202 1,202
1000	\$01	,



ANSPORTATIO

Department of Public Works - Highway and Bridges

Project Name: Bridge Substructure Repairs

Project Type: Transportation Infrastructure

Project Purpose: Useful Life

New (Y/N) Y
Routine (Y/N): Y
Estimated Start Date: 03/2021
Estimated Completion Date: 12/2022
Estimated Total Cost: \$560,000

Project Description

Bridge substructures are a primary structural element for all bridges. Ulster County owns several bridges which have poor substructures which are supporting superstructures that are in fine condition. Once a bridge substructure fails, the entire bridge must be replaced. This project intends to make substructure repairs in order to extend the life of the bridge. This is a bridge preservation approach rather than bridge replacement. The three bridges to be repaired are the Rosendale Bridge (BIN 3347460) in the Town of Rosendale, the Conyes Bridge (BIN 3346910) in the Town of Saugerties and the Leggs Mills Bridge (BIN 3347530) in the Town of Ulster.

Project Detail and Status

A consultant engineer will be hired in 2021 for evaulation and design of substructure repairs for the three bridges. Construction is anticipated for 2022

				Start	Completion	
1	Phase Description			Date	Date	Cost
Design				3/2021	12/2022	\$ 160,000
Construction				3/2022	12/2022	\$ 400,000
Acquisition						
	Total Cost					\$ 560,000
	Summary		+			
	Prior Years					
	2021					\$ 90,000
	2022					\$ 470,000
	2023					
	2024					
	2025					
	2026					
	After 2026					
	Total Cost (must be	the same	e as total of p	hases above	?)	\$ 560,000

Costs			
Capital Fund			\$ 560,000
Operating Bud	dget		-
Other			-
Total			\$ 560,000
		•	

Funding	
Federal	\$ -
State	-
Operating Budget	-
Other	-
Total Funded	-
Unfunded County Share	 560,000
Total	\$ 560,000



A N S P O R T A T I O

Department of Public Works - Highway and Bridges

Project Name: Bridge Superstructure Repairs

Project Type: Transportation Infrastructure

Project Purpose: Useful Life

New (Y/N) Y
Routine (Y/N): Y
Estimated Start Date: 03/2021
Estimated Completion Date: 12/2023
Estimated Total Cost: \$700,000

Project Description

Bridge superstructures are a primary structural element for bridges. Some Ulster County owned superstructures exhibit heavy section loss in certain areas and/or bridge bearings. This project intends to make spot repairs to numerous County bridge superstructures in order to extend the life of the bridge. The bridges to be repaired are the Coxing Bridge (BIN 3347040) in the Town of Rosendale, Sawkill Church Bridge (BIN 3347500) in the Town of Kingston, Powdermill Bridge (BIN 3347860) in the Town of Kingston, Fishcreek Bridge (BIN 3347750) in the Town of Saugerties, Saugerties Reservoir Bridge (BIN 3347790) in the Town of Saugerties and the Kingston Reservoir Bridge (BIN 3347820) in the Town of Woodstock.

Project Detail and Status

A consultant engineer will be hired in 2021 for evaulation and design of superstructure repairs for the six bridges. Construction is anticipated for 2022 and 2023.

		Start	Completion	
Phase Description		Date	Date	Cost
Design		3/2021	12/2023	\$ 220,000
Construction		3/2022	12/2023	\$ 480,000
Acquisition				
Total Cost				\$ 700,000
Summary				
Prior Years				
2021				\$ 80,000
2022				\$ 310,000
2023				\$ 310,000
2024				
2025				
2026				
After 2026				
Total Cost (must	be the same as total of	phases above	.)	\$ 700,000

Costs			
Capital Fund		\$	700,000
Operating Bud	dget		-
Other			-
Total		\$	700,000
			·

Funding	
Federal	\$ -
State	-
Operating Budget	-
Other	-
Total Funded Unfunded County Share Total	 - (00,000 (00,000



R A N S P O R T A T I O N

Department of Public Works - Highway and Bridges

Construction of Various Shoulders

Project Type: Transportation Infrastructure

Project Purpose: Useful Life

New (Y/N)
Routine (Y/N):
Estimated Start Date:
Estimated Completion Date:
Estimated Total Cost:

12/2026
\$1,500,000

Project Description

Project Name:

Due to increased demand for pedestrian and bicycle accommodation on County Roadways this Capital continues the program to install asphalt shoulders and improve sidewalks on portions of roadways.

Project Detail and Status

The Various Shoulders project is anticipated to be funded at \$250,000 per year. The amount of shoulder that can be constructed each year will vary as conditions in the field vary (underground utility conflicts, varying rights-of-way, ditch lines and driveway pipes, etc). Locations for the proposed asphalt shoulders will be based on identified public need and benefit to the general traveling public. This is a block program capital, new capital numbers will be established every year to fund the program.

				Start	Completion	
P	hase Description			Date	Date	Cost
Design						
Construction				1/2021	12/2026	\$ 1,500,000
Acquisition						
	Total Cost					\$ 1,500,000
	Summary					
	Prior Years					
	2021					\$ 250,000
	2022					\$ 250,000
	2023					\$ 250,000
	2024					\$ 250,000
	2025					\$ 250,000
	2026					\$ 250,000
	After 2026					\$ -
	Total Cost (must be	the same	e as total of p	hases abo	ve)	\$ 1,500,000

Costs	
Capital Fund	\$ 1,500,000
Operating Budget	-
Other	-
Total	\$ 1,500,000

Funding		
Federal	\$	-
State		-
Operating Budget		-
Other		-
Total Funded		-
Unfunded County Share	1,50	00,000
Total	\$ 1,5	00,000



RANSPORTATION

Department of Public Works - Highway and Bridges

Project Name: Creekside Drive Slope Failure CP#551

Project Type: Transportation Infrastructure

Project Purpose: Useful Life

New (Y/N) N
Routine (Y/N): N
Estimated Start Date: 05/2019
Estimated Completion Date: 12/2021
Estimated Total Cost: \$480,000

Project Description

An area of the embankment of Creekside Drive (County Road 150) in the Town of Shandaken along the Esopus Creek has failed and is in need of repair.

Project Detail and Status

An embankment failure was discovered in the Summer of 2018 along Creekside Drive (County Road 150). The failed section is approximately 200 linear feet long and 30 feet high. Soil borings and geotechnical analysis were completed in 2019. The recommende repair is a stacked stone wall with heavy stone above for slope stabilization and protectection. Construction utilizing in-house equipment and labor was postponed in 2020 and is anticipated for 2021.

				Start	Completion	
	Phase Description			Date	Date	Cost
Design				4/2019	12/2019	\$ 20,000
Construction				5/2021	12/2021	\$ 460,000
Acquisition						
	Total Cost					\$ 480,000
	Summary					
	Prior Years					\$ 380,000
	2021					\$ 100,000
	2022					
	2023					
	2024					
	2025					
	2026					
	After 2026					
	Total Cost (must be	the same	e as total of	nhases above)	•	\$ 480,000

Costs			
Capital Fund		\$	480,000
Operating Budg	get		-
Other			-
Total		\$	480,000

Funding	
Federal	\$ -
State	-
Operating Budget	-
Other	-
Total Funded	 -
Unfunded County Share	480,000
Total	\$ 480,000
	 •



TRANSPORTATION

Department of Public Works - Highway and Bridges

Project Name: **DPW Bridge Program**

Project Type: Transportation Infrastructure

Project Purpose: Useful Life

New (Y/N) N
Routine (Y/N): Y
Estimated Start Date: 01/2021
Estimated Completion Date: 12/2026
Estimated Total Cost: \$5,145,000

Project Description

This project seeks to repair deficient bridges utilizing in-house engineering and labor.

Project Detail and Status

The County DPW continually identifies bridges to be replaced with in-house labor and engineering. In 2021, the County intends to replace the Oakis Bridge (#96), Scudder Brook Bridge (#158), Samsonville Bridge (#180), Broadstreet Hollow Bridge (#47). In 2022 and beyond there will be approximately four bridges replaced each year. This is a block program capital, new capital projects are established every year to fund this.

				Start	Completion	
P	Phase Description			Date	Date	Cost
Design						
Construction				1/2021	12/2026	\$ 5,145,000
Acquisition						
	Total Cost					\$ 5,145,000
	Summary					
	Prior Years					
	2021					\$ 750,000
	2022					\$ 915,000
	2023					\$ 995,000
	2024					\$ 940,000
	2025					\$ 865,000
	2026					\$ 680,000
	After 2026					
	Total Cost (must be	the same	as total of ph	ases above	?)	\$ 5,145,000

Cost	s
Capital Fund	\$ 5,145,000
Operating Budget	=
Other	=
Total	\$ 5,145,000
	· ·

Funding		
Federal	\$	-
State		-
Operating Budget		-
Other		-
Total Funded		-
Unfunded County Share	5,14	45,000
Total	\$ 5,1	45,000



TRANSPORTATIO

Department of Public Works - Highway and Bridges

Project Name: **DPW Large Culvert Program**

Project Type: Transportation Infrastructure

Project Purpose: Useful Life

New (Y/N) N
Routine (Y/N): Y
Estimated Start Date: 01/2021
Estimated Completion Date: 12/2026
Estimated Total Cost: \$950,000

Project Description

Large culverts are structures having spans ranging from 5 to 20 feet. Ulster County has 152 large culverts in its' inventory. This project seeks to repair deficient culverts utilizing in-house engineering and labor. The project also covers the costs for inspection of large culverts every 3 years.

Project Detail and Status

The County DPW continually identifies culverts to be replaced with in-house labor and engineering. In 2021, the County intends to replace two culverts on Kripplebush Road in the Town of Olive. In 2022 and beyond there will be approximately three culverts replaced each year. This is a block program capital, new capital numbers will be established every year to fund the program.

			Start	Completion	
P	Phase Description		Date	Date	Cost
Design			1/2021	12/2026	\$ 100,000
Construction			1/2021	12/2026	\$ 850,000
Acquisition					
	Total Cost				\$ 950,000
	Summary				
	Prior Years				
	2021				\$ 100,000
	2022				\$ 150,000
	2023				\$ 200,000
	2024				\$ 150,000
	2025				\$ 150,000
	2026				\$ 200,000
	After 2026				
	Total Cost (must be	the same as total of ph	ases above	?)	\$ 950,000

Costs	
Capital Fund	\$ 950,000
Operating Budget	-
Other	-
Total	\$ 950,000

Fulluling	
Federal	\$ -
State	-
Operating Budget	-
Other	-
Total Funded	-
Unfunded County Share	950,000
Total	\$ 950,000



TRANSPORTATI

Department of Public Works - Highway and Bridges

Project Name: Fantinekill Bridge CP #508

Project Type: Transportation Infrastructure

Project Purpose: Useful Life

New (Y/N) N
Routine (Y/N): N
Estimated Start Date: 08/2018
Estimated Completion Date: 12/2021
Estimated Total Cost: \$1,428,480

Project Description

The Fantinekill Bridge carrying Samsonville Road (CR 3) over the Mombaccus Creek located in the Town of Rochester has reached the end of its service life. The existing bridge will be replaced with a new bridge, including new abutments. This project is listed on the current Transportation Improvement Program (TIP) under PIN 8761.75.

Project Detail and Status

This project will replace the existing bridge. The existing bridge is constructed with A588 Weathering Steel (CorTen) and has continually deteriorated since its installation in the 1990s due to its proximity with the stream. The cost estimates are based on the Initial Project Proposal created for the project with NYSDOT and the current design contract. Project received approval to move to Final Design in Spring 2020.

				Start	Completion	
1	Phase Description			Date	Date	Cost
Design				8/2018	12/2020	\$ 271,480
Construction				3/2021	12/2021	\$ 1,156,000
Acquisition				1/2019	12/2020	\$ 1,000
	Total Cost					\$ 1,428,480
	Summary					
	Prior Years					\$ 130,000
	2021					\$ 1,298,480
	2022					
	2023					
	2024					
	2025					
	2026					
	After 2026					
	Total Cost (must be	the same	as total of pha	ses above)		\$ 1,428,480

Costs	
Capital Fund	\$ 1,428,480
Operating Budget	-
Other	-
Total	\$ 1,428,480

Funding						
Federal	\$ 1,035,000					
State	-					
Operating Budget	-					
Other	-					
Total Funded	1,035,000					
Unfunded County Share	393,480					
Total	\$ 1,428,480					

RANSPORTATION



Department of Public Works - Highway and Bridges

Project Name: Galeville Bridge Replacement

Project Type: Transportation Infrastructure

Project Purpose: Useful Life
New (Y/N) Y
Routine (Y/N): N
Estimated Start Date: 09/2021

Estimated Completion Date: 12/2023 Estimated Total Cost: \$4,500,000

Project Description

The Galeville Bridge (BIN 3347430) is located in the Town of Shawangunk over the Wallkill River. It is a 300 foot two span steel truss constructed in the 1940s. The truss has over 40% section loss in areas and is nearing the end of its' uselful life. This project intends to hire a design consultant for survey and design for a construction project for bridge replacement in 2023.

Project Detail and Status

A Request for Proposals for design consultant services will be advertised in 2021. Cost estimate is conceptual only, will refine once project design progresses.

				Start	Completion	
]	Phase Description			Date	Date	Cost
Design				9/2021	12/2023	\$ 450,000
Construction				3/2023	12/2023	\$ 4,050,000
Acquisition						
	Total Cost					\$ 4,500,000
	Summary					
	Prior Years					
	2021					\$ 75,000
	2022					\$ 175,000
	2023					\$ 4,250,000
	2024					
	2025					
	2026					
	After 2026					
	Total Cost (must be	the same	e as total of	nhases above	,)	\$ 4,500,000

Costs		
Capital Fund		\$ 4,500,000
Operating Bud	dget	-
Other		-
Total		\$ 4,500,000
		·

Funding		
Federal	\$	-
State		-
Operating Budget		-
Other		-
Total Funded Unfunded County Share		- 0,000
Total	\$ 4,50	0,000
=		



 $\begin{array}{c} \mathbf{T} \\ \mathbf{R} \\ \mathbf{A} \\ \mathbf{N} \\ \mathbf{S} \\ \mathbf{P} \\ \mathbf{O} \\ \mathbf{R} \\ \mathbf{T} \\ \mathbf{A} \\ \mathbf{T} \\ \mathbf{I} \\ \mathbf{O} \end{array}$

Department of Public Works - Highway and Bridges

Project Name: Golden Hill Roads

Project Type: Transportation Infrastructure

Project Purpose: Useful Life

New (Y/N)

Routine (Y/N):

Estimated Start Date:

Estimated Completion Date:

12/2021

Estimated Total Cost:

\$322,450

Project Description

Asphalt overlay of Golden Hill Drive and rehabilitation of the Golden Hill Office Complex parking lots.

Project Detail and Status

This private road requires county funding due to the project not being ineligible for CHIPs funding.

P	hase Description			Start Date	Completion Date	Cost
Design						
Construction				3/2021	12/2021	\$ 322,450
Acquisition						
	Total Cost					\$ 322,450
	Summary					
	Prior Years					
	2021					\$ 322,450
	2022					
	2023					
	2024					
	2025					
	2026					
	After 2026					
	Total Cost (must be	the same a	s total of pho	ises above)	\$ 322,450

Costs	
Capital Fund	\$ 322,450
Operating Budget	
Other	
Total	\$ 322,450

Federal	
State	
Operating Budget	
Other	
Total Funded	-
Unfunded County Share	322,450
Total	\$ 322,450

Funding



RANSPORTATION

Department of Public Works - Highway and Bridges

Project Name: Guide Rail Replacement Program

Project Type: Transportation Infrastructure

Project Purpose: Useful Life

New (Y/N) Y
Routine (Y/N): Y
Estimated Start Date: 03/2021
Estimated Completion Date: 12/2026
Estimated Total Cost: \$780,000

Project Description

Replacement and preservation of guiderail on various county roads.

Project Detail and Status

With the significant amount of bridge work to be undertaken by County forces over the next few years, repair and replacement of guiderail will be less of a priority and may need to be contracted out. On average DPW had spent almost 4,500 man-hours per year repairing and replacing guiderail. This capital would fund equipment, labor, and materials for the repair and replacement of guiderail at various locations as needed. This is a block program capital, new capital project numbers will be established every year.

]	Phase Description			Start Date	Completion Date	Cost
Design	•					
Construction				3/2021	12/2026	\$ 780,000
Acquisition						
	Total Cost					\$ 780,000
	Summary					
	Prior Years					
	2021					\$ 130,000
	2022					\$ 130,000
	2023					\$ 130,000
	2024					\$ 130,000
	2025					\$ 130,000
	2026					\$ 130,000
	After 2026					
	Total Cost (must be	o the same as i	total of pha	ses ahove	,)	\$ 780,000

Costs			
Capital Fund			\$ 780,000
Operating Bud	dget		
Other			
Total			\$ 780,000
		•	

Funding	
Federal	\$ -
State	-
Operating Budget	-
Other	-
Total Funded Unfunded County Share	 780,000
Total	\$ 780,000



TRANSPORTATI

Department of Public Works - Highway and Bridges

Project Name: Highway Safety Program CP #520

Project Type: Transportation Infrastructure
Project Purpose: Public Safety/Useful life

New (Y/N) N
Routine (Y/N): N
Estimated Start Date: 01/2018
Estimated Completion Date: 12/2026
Estimated Total Cost: \$1,600,000

Project Description

This Project will evaluate regulatory and warning signs along County Roads and prioritize sign renewals and new signs in high crash locations. In addition, funding will be used to upgrade all County Road signage over time to meet federal retro reflectivity requirements. Finally, where appropriate sight line clearing and maintenance of encroaching vegetation that impacts safety will be done.

Project Detail and Status

Project will begin a systematic upgrade of the county's signs beginning at high crash locations and focusing on regulatory and warning signs. The effort will be designed to have maximum impact to reduce crashes by raising driver awareness of speed limits, hazardous turns and intersection approaches. The Project will also deploy permanent radar speed limit signs at key locations.

				Start	Completion	
Phase Descri	Phase Description		Date	Date	Cost	
Design/	Analysis					
Construction				1/2018	12/2026	\$ 1,600,000
	Total Cost					\$ 1,600,000
	Summary					
	Prior Years					\$ 400,000
	2021					\$ 200,000
	2022					\$ 200,000
	2023					\$ 200,000
	2024					\$ 200,000
	2025					\$ 200,000
	2026					\$ 200,000
	After 2026					
	Total Cost (must	be the san	ne as total of pl	hases abov	ve)	\$ 1,600,000

Costs	
Capital Fund	\$ 1,600,000
Operating Budget	=
Other	=
Total	\$ 1,600,000

Funding				
Federal	\$			
State		-		
Operating Budget		-		
Other		-		
Total Funded		-		
Unfunded County Share	1,600,	000		
Total	\$ 1,600,	000		



ANSPORTATIO

Department of Public Works - Highway and Bridges

Maltby Hollow Bridge Replacement

CP#533

Project Type: Transportation Infrastructure

Project Purpose: Useful Life

New (Y/N) N
Routine (Y/N): N
Estimated Start Date: 04/2019
Estimated Completion Date: 12/2021
Estimated Total Cost: \$3,000,000

Project Description

Project Name:

The Maltby Hollow Bridge (BIN 3347560) is in need of replacement and was identified as a potential hydraulic constriction in the Town of Olive Local Flood Analysis. Ulster County received a grant from the Ashokan Watershed Stream Management Program (AWSMP) in the amount of \$80,000 for design services for the bridge and \$150,000 for construction inspection. Ulster County applied to Catskill Watershed Coroporation (CWC) for a \$1M Grant for construction. The grant was approved by the CWC Board and a contract is awaited for the funding.

Project Detail and Status

Design began in 2019. Design to include a new, wider span bridge and one lane temporary bridge to service traffic during construction. Easements were secured in 2020 and design is planned to be done in the Fall of 2020 with construction planned to begin in 2021.

				Start	Completion	
1	Phase Description			Date	Date	Cost
Design				4/2019	12/2020	\$ 108,000
Construction				3/2021	12/2021	\$ 2,880,000
Acquisition				1/2020	12/2020	\$ 12,000
	Total Cost					\$ 3,000,000
	Summary					
	Prior Years					\$ 120,000
	2021					\$ 2,880,000
	2022					
	2023					
	2024					
	2025					
	2026					
	After 2026					
	Total Cost (must be	the same	e as total of ph	ases above	•)	\$ 3,000,000

Costs		
Capital Fund		\$ 3,000,000
Operating Bud	dget	-
Other		-
Total		\$ 3,000,000
		·

Funding		
Federal	\$	-
State		-
Operating Budget		-
Other (AWSMP & CWC)	1,23	0,000
Total Funded	1,23	0,000
Unfunded County Share	1,77	0,000
Total	\$ 3,00	0,000



A N S P O R T A T I O N

Department of Public Works - Highway and Bridges

Project Name: McKinstry Bridge Replacement

Project Type: Transportation Infrastructure

Project Purpose: Useful Life

New (Y/N) Y
Routine (Y/N): N
Estimated Start Date: 04/2021
Estimated Completion Date: 12/2022
Estimated Total Cost: \$3,500,000

Project Description

The McKinstry Bridge (BIN 3347450)is located in the Town of Gardiner over the Shawangunk Kill. It is a 135 foot span steel truss constructed in the 1940s. The truss has over 40% section loss in areas, is currently posted for a 20 ton load and may also have insufficent hydraulic capacity by today's standards. This project intends to hire a design consultant for survey and design for a construction project for bridge replacement in 2022.

Project Detail and Status

A Request for Proposals has been drafted for design consultant services to begin in 2021. Cost estimate is conceptual only, will refine once project design progresses.

				Start	Completion	
P	hase Description			Date	Date	Cost
Design				4/2021	12/2022	\$ 350,000
Construction				3/2022	12/2022	\$ 3,150,000
Acquisition						
	Total Cost					\$ 3,500,000
	Summary					
	Prior Years					
	2021					\$ 200,000
	2022					\$ 3,300,000
	2023					
	2024					
	2025					
	2026					
	After 2026					
	Total Cost (must be	the same	as total of	nhases above	•)	\$ 3,500,000

Costs		
Capital Fund		\$ 3,500,000
Operating Bu	dget	-
Other		-
Total		\$ 3,500,000
		·

Funding	
Federal	\$ -
State	-
Operating Budget	-
Other	-
Total Funded Unfunded County Share Total	 - 00,000 00,000



TRANSPORTATION

Department of Public Works - Highway and Bridges

New Paltz Substation Parking Lot Replacement

Project Type: Transportation Infrastructure

Project Purpose: Useful Life

New (Y/N) Y
Routine (Y/N): N
Estimated Start Date: 03/2021
Estimated Completion Date: 09/2021
Estimated Total Cost: \$145,000

Project Description

Project Name:

The asphalt surrounding the New Paltz substation had deteriorated to the point where it needs to be replaced.

Project Detail and Status

This capital funds the milling (removal) of the old asphalt and installation of a new asphalt surface. This will be performed by in house labor with materials purchased through the capital

				Start	Completion	
P	hase Description			Date	Date	Cost
Design						
Construction				3/2021	9/2021	\$ 145,000
Acquisition						
	Total Cost					\$ 145,000
	Summary					
	Prior Years					
	2021					\$ 145,000
	2022					
	2023					
	2024					
	2025					
	2026					
	After 2026					
	Total Cost (must be	the same	e as total of p	hases above	·)	\$ 145,000

Costs			
Capital Fund		\$	145,000
Operating Bud	dget		-
Other			-
Total		\$	145,000

Funding		
Federal	\$	-
State		-
Operating Budget		-
Other		-
Total Funded		-
Unfunded County Share		145,000
Total	\$	145,000
	· ·	



A N S P O R T A T I O N

Department of Public Works - Highway and Bridges

Project Name: New Salem Road Stabilization

Project Type: Transportation Infrastructure

Project Purpose: Useful Life

New (Y/N) N
Routine (Y/N): Y
Estimated Start Date: 04/2020
Estimated Completion Date: 12/2021
Estimated Total Cost: \$150,000

Project Description

Approximately 350 linear feet of the west bound travel lane of New Salem Road (C.R. 57) just west of the intersection with Lily Lane in the Town of Esopus has experienced excessive settlement. The project intends to investigate the problem and repair.

Project Detail and Status

Soil borings and geotechnical analysis were completed in 2019. Property owners have been contacted and the embankment is to be repaired by placing and compacting fill to lessen the embankment steepness. Construction utilizing in-house labor and engineering is anticipated for 2021.

				Start	Completion	
P	Phase Description			Date	Date	Cost
Design				4/2020	12/2021	\$ 20,000
Construction				10/2020	12/2021	\$ 120,000
Acquisition				1/2021	12/2021	\$ 10,000
	Total Cost					\$ 150,000
	Summary					
	Prior Years					\$ 10,000
	2021					\$ 140,000
	2022					
	2023					
	2024					
	2025					
	2026					
	After 2026					
	Total Cost (must be	the same	e as total of ph	ases above)	\$ 150,000

Costs			
Capital Fund		\$	150,000
Operating Bu	dget		-
Other			-
Total		\$	150,000
			_

Funding	
Federal	\$ -
State	-
Operating Budget	-
Other	-
	-
Total Funded	 -
Unfunded County Share	150,000
Total	\$ 150,000
	 -



A N S P O R T A T I O

Department of Public Works - Highway and Bridges

Project Name: Phoenicia Bridge Replacement

Project Type: Transportation Infrastructure

Project Purpose: Useful Life

New (Y/N) Y
Routine (Y/N): Y
Estimated Start Date: 04/2021
Estimated Completion Date: 12/2026
Estimated Total Cost: \$7,500,000

Project Description

The Phoenicia Bridge (BIN 3347800) is located in the Town of Shandaken over the Esopus Creek. The bridge was constructed in the 1970s and has undergone numerous repairs due to flood damage. The structure is a known hydraulic constriction, carries a water main to the Town of Phoenicia and is located near the U&D Railroad corridor. This project intends to hire a consultant to undergo a thorough evaluation of project alternatives including raising the bridge, lengthening the span and removing the bridge. Ulster County intends to apply for grant funding from stakeholder partners to aid in funding the project.

Project Detail and Status

Ulster County DPW will seek funding prior to hiring a consultant. If funding is received, a consultant will be hired to begin survey, stakeholder outreach and design. Cost estimate is conceptual only, will refine once project design progresses.

				Start	Completion	
]	Phase Description			Date	Date	Cost
Design	-			4/2021	12/2027	\$ 600,000
Construction				3/2027	12/2027	\$ 6,900,000
Acquisition						
	Total Cost					\$ 7,500,000
	Summary					
	Prior Years					
	2021					\$ 50,000
	2022					\$ 75,000
	2023					\$ 75,000
	2024					\$ 75,000
	2025					\$ 75,000
	2026					\$ 75,000
	After 2026					\$ 7,075,000
	Total Cost (must be	the same as	total of pha	ises above	,)	\$ 7,500,000

Costs		
Capital Fund		\$ 7,500,000
Operating Bud	dget	-
Other		-
Total		\$ 7,500,000

Funding		
Federal	\$	-
State		-
Operating Budget		-
Other		-
Total Funded	-	
Unfunded County Share	7,500	,000
Total	\$ 7,500	,000



Department of Public Works - Highway and Bridges

Project Name: Reconstruction of Various Roads

Project Type: Transportation Infrastructure

Project Purpose: Useful Life

New (Y/N) N Routine (Y/N): Y Estimated Start Date: 01/2021 Estimated Completion Date: 12/2026 Estimated Total Cost: \$3,900,000

Project Description

Pavement preservation of various county roads to extend the service life.

Project Detail and Status

Sealing prevents the degradation of the roads. These roads must be sealed every three to four years. This is a block program capital, new capital numbers will be established every year to fund the program.

			Start	Completion	
]	Phase Description		Date	Date	Cost
Design					
Construction			1/2021	12/2026	\$ 3,900,000
Acquisition					
-	Total Cost				\$ 3,900,000
	Summary				
	Prior Years				
	2021				\$ 650,000
	2022				\$ 650,000
	2023				\$ 650,000
	2024				\$ 650,000
	2025				\$ 650,000
	2026				\$ 650,000
	After 2026				
	Total Cost (must be	the same as total of p	hases abo	ve)	\$ 3,900,000

Costs	
Capital Fund	\$ 3,900,000
Operating Budget	-
Other	-
Total	\$ 3,900,000

Funding	
Federal	\$ -
State	-
Operating Budget	-
Other	-
Total Funded Unfunded County Share Total	 00,000



Project Name: Route 299 Shoulder Widening CP #488 Project Type: Transportation Infrastructure

Project Purpose: Useful Life
New (Y/N) N

New (Y/N) N Routine (Y/N): Y Estimated Start Date: 08/2018 Estimated Completion Date: 12/2022 Estimated Total Cost: \$8,050,000

Project Description

This project is to install shoulders along Route 299 from Butterville Road to Route 44/55 in the Towns of New Paltz and Gardiner. It is currently listed on the Transportation Improvement Program (TIP) under PIN 8051.11.

Project Detail and Status

The County procured and entered into a contract with a consultant engineer in 2018 to begin the project. The County worked with NYSDOT in 2017 to increase the amount of right of way funding for the project. This funding was increased from \$7,000 to \$203,000. Preliminary engineering was completed with the Design Report submitted to NYSDOT in 2019.

Ph	ase Description			Start Date	Completion Date	Cost
Design				8/2018	12/2021	\$ 750,000
Construction				5/2021	12/2021	\$ 6,900,000
Acquisition				1/2020	5/2021	\$ 400,000
	Total Cost					\$ 8,050,000
5	Summary					
	Prior Years					\$ 250,000
	2021					\$ 900,000
	2022					\$ 6,900,000
	2023					
	2024					
	2025					
	2026					
	After 2026					
7	Total Cost (must be	the same	as total of pho	ases above)	•	\$ 8,050,000

Costs	
Capital Fund	\$ 8,050,000
Operating Budget	-
Other	-
Total	\$ 8,050,000

Funding	
Federal	\$ 3,525,000
State	62,440
Operating Budget	-
Other	-
Total Funded Unfunded County Share	3,587,440 4,462,560
Total	\$ 8,050,000

TRANSPORTATION



RANSPORTATION

Department of Public Works - Highway and Bridges

Project Name: Salem Street Stabilization

Project Type: Transportation Infrastructure

Project Purpose: Useful Life

New (Y/N) N
Routine (Y/N): Y
Estimated Start Date: 06/2018
Estimated Completion Date: 12/2021
Estimated Total Cost: \$100,000

Project Description

The embankment of Salem Road (C.R. 57) near the intersection of Connelly Road in the Town of Esopus is unstable. The proposed project will stabilize the embankment by constructing a retaining wall at the toe of the slope and lessen the embankment slope to a 2H:1V and add shoulders. Ulster County intends to utilize in-house staff for design and construction. Costs for this capital are for materials only; including, but not limited to concrete, retaining wall units, steel rebar, structural fill, asphalt, guide rail, culvert pipe, catch basin. Right of way will need to be attained for the work as proposed.

Project Detail and Status

A topographic survey has been completed by UCDPW. Soil borings and geotechnical analysis were completed in 2019. Construction proposed for the end of 2021.

				Start	Completion		
Phase Description		Date	Date	Cost			
Design				6/2018	5/2021	\$ 10,000	
Construction				5/2021	12/2021	\$	90,000
	Total Cost	1	1			\$	100,000
	1 otai Cost					Þ	100,000
Su	ımmary						
	Prior Years					\$	10,000
	2021					\$	90,000
	2022						
	2023						
	2024						
	2025						
	2026						
	After 2026						
T	otal Cost (must be	the same	e as total a	of phases above)e)	\$	100,000

Costs		
Capital Fund		\$ 100,000
Operating Bu	dget	-
Other		-
Total		\$ 100,000

Funding		
Federal	\$	-
State		-
Operating Budget		-
Other		-
		-
Total Funded		-
Unfunded County Share	100	,000
Total	\$ 100	,000



o

Department of Public Works - Highway and Bridges

Samsonville Road Culvert Replacement CP

#540

Project Type: Transportation Infrastructure

Project Purpose: Useful Life

New (Y/N)

Routine (Y/N):

Estimated Start Date:

Estimated Completion Date:

12/2021

Estimated Total Cost:

\$550,000

Project Description

This project intends to replace the Samsonville Road Culvert located near the intersection with Rochester Center Road in the Town of Rochester. The Project is funded through the Bridge NY program, which entails 100% project funding up to the anticipated project costs of \$550,000.

Project Name:

Project Detail and Status

In 2019, the State Local Agreement was executed and design began. NYSDOT is administering the project on behalf of the County as part of the Bridge NY Culvert Program. Draft Design Plans were completed in Spring of 2020.

				Start	Completion	
P	Phase Description			Date	Date	Cost
Design				5/2019	12/2020	\$ 80,000
Construction				4/2021	12/2021	\$ 460,000
Acquisition				12/2019	12/2020	\$ 10,000
	Total Cost					\$ 550,000
	Summary					
	Prior Years					\$ 90,000
	2021					\$ 460,000
	2022					
	2023					
	2024					
	2025					
	2026					
	After 2026					
	Total Cost (must be	the same	e as total of pl	ases above)	\$ 550,000

Costs	
Capital Fund	\$ 550,000
Operating Budget	
Other	
Total	\$ 550,000

Funding	
Federal	\$ 550,000
State	
Operating Budget	
Other	
Total Funded	550,000
Unfunded County Share	 -
Total	\$ 550,000



Department of Public Works - Highway and Bridges

Shawangunk Kill Bridge Rehabilitation

CP #539

Project Type: Transportation Infrastructure

Project Purpose: Useful Life

New (Y/N)
Routine (Y/N):
Estimated Start Date:
05/2019
Estimated Completion Date:
12/2021
Estimated Total Cost:
\$4,780,320

Project Description

Project Name:

This project intends to rehabilitate the Brunswick Bridge (BIN 3347510) carrying County Route 18 over the Shawangunk Kill in the Town of Shawangunk. The project will include the replacement of the two span superstructure and required repairs to the substructure. The project is funded through the Bridge NY program, which entails 95% funding up to the anticipated project costs of \$4,780,320.

Project Detail and Status

In 2019, the State Local Agreement was executed and design began. Design and ROW is anticipated to be complete in 2020 for Construction in 2021.

				Start	Completion	
F	Phase Description			Date	Date	Cost
Design				5/2019	12/2021	\$ 564,000
Construction				4/2021	12/2021	\$ 4,206,320
Acquisition				12/2019	12/2020	\$ 10,000
	Total Cost					\$ 4,780,320
	Summary					
	Prior Years					\$ 400,000
	2021					\$ 4,380,320
	2022					
	2023					
	2024					
	2025					
	2026					
	After 2026					
	Total Cost (must be	the same	as total of pho	ises above)	\$ 4,780,320

Costs	
Capital Fund	\$ 4,780,320
Operating Budget	
Other	
Total	\$ 4,780,320

Funding	
Federal	\$ 4,541,304
State	
Operating Budget	
Other	
Total Funded	4,541,304
Unfunded County Share	239,016
Total	\$ 4,780,320



TRANSPORTATIO

Department of Public Works - Highway and Bridges

Project Name: Sundown Bridge CP#390

Project Type: Transportation Infrastructure

Project Purpose: Useful Life

New (Y/N)NRoutine (Y/N):YEstimated Start Date:01/2021Estimated Completion Date:12/2021Estimated Total Cost:\$2,195,000

Project Description

Sundown Bridge (Cty. Bridge No. 48) on Sundown Road, over the Rondout Creek in the Town of Denning. Complete superstructure replacement and modification of the existing abutments.

Project Detail and Status

The current structure was built in 1945 and received a NYSDOT condition rating of 3.59 deeming it structurally deficient. The current bridge has a 15-ton weight limit. This project was originally planned to utilize in house labor for construction. Now, the project will utilize in-house engineering with the construction to be contracted out.

				Start	Completion	
P	hase Description			Date	Date	Cost
Design						
Construction				4/2021	12/2021	\$ 2,175,000
Acquisition				1/2021	4/2021	\$ 20,000
	Total Cost					\$ 2,195,000
	Summary					
	Prior Years					
	2021					\$ 2,195,000
	2022					
	2023					
	2024					
	2025					
	2026					
	After 2026					
	Total Cost (must be	the same	e as total of ph	ases above	?)	\$ 2,195,000

Costs		
Capital Fund		\$ 2,195,000
Operating Bud	dget	
Other		
Total		\$ 2,195,000

runung	
Federal	
State	
Operating Budget	
Other	
Total Funded	-
Unfunded County Share	2,195,000
Total	\$ 2,195,000



TRANSPORTATIO

Department of Public Works - Highway and Bridges

Project Name: Tongore Bridge CP #261

Project Type: Transportation Infrastructure

Project Purpose: Useful Life

New (Y/N)NRoutine (Y/N):YEstimated Start Date:03/2002Estimated Completion Date:12/2021Estimated Total Cost:\$2,395,000

Project Description

Route 213 Extension/ Tongore Creek Bridge (BIN# 3041140) rehabilitation project in the Town of Olive. The project is listed on the Transportation Improvement Program (TIP) under PIN 8757.13.

Project Detail and Status

This is a bridge rehabilitation project of the Route 213 extension Tongore Creek Bridge (BIN# 3041140) in the Town of Olive. This project is listed on the current TIP under PIN # 8757.13. A redesign was required due to right of way impacts on neighboring residential properties. Right-of-way acquisitions are underway. Construction is anticipated in 2021.

				Start	Completion	
P	hase Description			Date	Date	Cost
Design				3/2002	12/2021	\$ 274,650
Construction				12/2020	12/2021	\$ 2,089,000
Acquisition				1/2017	12/2021	\$ 31,350
	Total Cost					\$ 2,395,000
	Summary					
	Prior Years					\$ 306,000
	2021					\$ 2,089,000
	2022					
	2023					
	2024					
	2025					
	2026					
	After 2026					
	Total Cost (must be	the same	as total of pho	ases above)	\$ 2,395,000

Costs	
Capital Fund	\$ 2,395,000
Operating Budget	-
Other	-
Total	\$ 2,395,000
	·

Funding	
Federal	\$ 1,692,000
State	58,000
Operating Budget	-
Other	-
Total Funded	1,750,000
Unfunded County Share	645,000
Total	\$ 2,395,000
1 otal	\$ 2,395,000



R A N S P O R T A T I

Ulster County Transit (UCAT)

Electric Bus Charging Infrastructure

CP#568

Project Type: Transportation Infrastructure/Facilities
Project Purpose: New Supporting Infrastructure

New (Y/N) N
Routine (Y/N): N
Estimated Start Date: 08/2020

Estimated Completion Date: 08/2021
Estimated Total Cost: \$256,606

Project Description

Project Name:

Construct charging stations for electric buses for bus service.

Project Detail and Status

This capital project is funded through the New York State Volkswagen Funding program and administered through the New York Power Authority (NYPA) for upgrades to the UCAT facility for electric bus charging infrastructure. Agreements with NYPA have been approved by the Legislature and the capital project has been established. A state funding source to offset to the required local match has been secured via the 2019 New York State Department of Transportation Modernization and Enhancement Grant.

				Start	Completion	
Pł	nase Description			Date	Date	Cost
Design				8/2020	12/2020	\$ 25,000
Construction				1/2021	8/2021	\$ 231,606
Acquisition						
	Total Cost					
	Summary					
	Prior Years					\$ 25,000
	2021					\$ 231,606
	2022					
	2023					
	2024					
	2025					
	2026					
	After 2026					
	Total Cost (must be	the same	e as total of ph	ases above)	\$ 256,606

Costs	
Capital Fund	\$ 256,606
Operating Budget	
Other	
Total	\$ 256,606

Funding	
Federal	\$ -
State	256,606
Operating Budget	-
Other	-
Total Funded Unfunded County Share	 256,606
Total	\$ 256,606



Ulster County Transit (UCAT)

UCAT Facility and Equipment Upgrade CP#513

Project Type: Transportation Infrastructure/Facilities

Project Purpose: Useful Life

New (Y/N) N Routine (Y/N): N Estimated Start Date: 01/2

Estimated Start Date: 01/2019
Estimated Completion Date: 12/2021
Estimated Total Cost: \$704,124

Project Description

Project Name:

Upgrades to the UCAT facility and buses funded through the New York State Department of Transportation.

Project Detail and Status

This project is comprised of 100% state funds and will make upgrades to UCAT buses, facility and training room from New York State Department of Transportation Modernization and Enhancement and Accelerated Transit Capital grants. Bus tire storage shed, security bollard, electronic fare collection system, and countertop replacement projects are in initial planning stages and projected to be completed by the end of 2021.

				Start	Completion	
P	hase Description			Date	Date	Cost
Design						
Construction						
Acquisition				1/2019	12/2021	\$ 704,124
	Total Cost					\$ 704,124
	Summary					
	Prior Year					\$ 300,000
	2021					\$ 404,124
	2022					
	2023					
	2024					
	2025					
	2026					
	After 2026					
	Total Cost (must be	the same	as total of ph	ases above)	\$ 704,124

Costs	
Capital Fund	\$ 704,124
Operating Budget	-
Other	-
Total	\$ 704,124

Funding	
Federal	\$ -
State	704,124
Operating Budget	-
Other	-
Total Funded	704,124
Unfunded County Share	 -
Total	\$ 704,124



 $\begin{array}{c} \mathbf{T} \\ \mathbf{R} \\ \mathbf{A} \\ \mathbf{N} \\ \mathbf{S} \\ \mathbf{P} \\ \mathbf{O} \\ \mathbf{R} \\ \mathbf{T} \\ \mathbf{A} \\ \mathbf{T} \\ \mathbf{I} \\ \mathbf{O} \end{array}$

Department of Public Works - Highway and Bridges

Project Name: Western Avenue Repaving

Project Type: Transportation Infrastructure
Project Purpose: Useful Life

Project Purpose: Useful Life
New (Y/N) N
Routine (Y/N): Y
Estimated Start Date: 06/2019
Estimated Completion Date: 12/2021
Estimated Total Cost: \$530,500

Project Description

Repaving and installation of wider shoulders on Western Ave. / Plattekill Rd. from Prospect St. to Marlboro High School in the Town of Marlborough. This project was listed on the Transportation Improvement Program (TIP) under PIN 8759.92, but was cancelled in the 2020 TIP update due to the project being underfunded scoped. Ulster County is underway with a topographic survey and right or way (ROW) work in 2020 to determine if shoulders can be added within the existing ROW in the future. If feasible, construction will follow.

Project Detail and Status

This project intends to improve this section of roadway through installation of wider shoulders. Survey and ROW determinations are to be completed in 2020 to check feasibility of adding shoulders to the existing road. Based upon these findings, construction may follow.

				Start	Completion	
I	Phase Description			Date	Date	Cost
Design				6/2019	12/2020	\$ 30,500
Construction				5/2021	12/2021	\$ 500,000
Acquisition						
	Total Cost					\$ 530,500
	Summary					
	Prior Years					\$ 30,500
	2021					\$ 500,000
	2022					
	2023					
	2024					
	2025					
	2026					
	After 2026					
	Total Cost (must be	the same	as total of p	hases abo	ve)	\$ 530,500

Costs	
Capital Fund	\$ 530,500
Operating Budget	-
Other	-
Total	\$ 530,500

-
-
-
530,500 \$ 530,500



Department of Public Works - Highway and Bridges

Project Name: Wolven Bridge Replacement CP #505

Project Type: Transportation Infrastructure

Project Purpose: Useful Life
New (Y/N) N

Routine (Y/N):
Estimated Start Date:
Estimated Completion Date:
Estimated Total Cost:

\$1,446,079

Project Description

The Wolven Bridge carrying Zena Road (CR 30) over the Sawkill Creek located in the Town of Woodstock has reached the end of its service life. The existing bridge will be replaced with a new bridge, including new abutments. This project is listed on the current Transportation Improvement Program (TIP) under PIN 8761.76.

Project Detail and Status

This project will replace the existing bridge. The existing bridge is constructed with A588 Weathering Steel (CorTen) and has continually deteriorated since its installation in the 1990s due to its proximity with the stream. The cost estimates are based on the Initial Project Proposal created for the project with NYSDOT. The project has received Design Approval from NYSDOT in 2020.

]	Phase Description		Start Date	Completion Date	Cost
Design			8/2018	12/2020	\$ 274,079
Construction			3/2020	12/2021	\$ 1,171,000
Acquisition			1/2019	12/2020	\$ 1,000
	Total Cost				\$ 1,446,079
	Summary				
	Prior Years				\$ 140,000
	2021				\$ 1,306,079
	2022				
	2023				
	2024				
	2025				
	2026				
	After 2026				
	Total Cost (must be	the same as total	of phases above)		\$ 1,446,079

Costs	
Capital Fund	\$ 1,446,079
Operating Budget	-
Other	-
	<u> </u>
Total	\$ 1,446,079

Funding	
Federal	\$ 1,048,000
State	-
Operating Budget	-
Other	-
Total Funded	1,048,000
Unfunded County Share	398,079
Total	\$ 1,446,079



Planning

EVELOPMENT

Project Name: Ulster County Broadband Initiative

Project Type: Economic Development

Project Purpose: Broadband Expansion to unserved or

underserved areas

New (Y/N)YRoutine (Y/N):NEstimated Start Date:02/2021Estimated Completion Date:06/2023Estimated Total Cost:\$1,240,000

Project Description

Establish broadband service in unserved and underserved areas in the County using fixed wireless broadband.

Project Detail and Status

Project will begin with a feasibility study of the ability to serve unserved and underserved areas in the County using fixed wireless broadband. Coverage maps with estimated numbers of households reached will be developed beginning with utilization of existing publicly owned towers and buildings and moving to those unserved areas where new facilities would be required. The results of the feasibility study would be used to prioritize installation of wireless broadband. Costs are based on quotes for feasability studies to date. Construction cost is based on installation of wireless broadband on two existing facilities and one new tower location. Grant possibilite include USDA rural broadband, Connect America Program, EDA, etc. The County may also be successful in allowing providers to use their tower facilities without any capital costs.

				Start	Completion	
F	Phase Description			Date	Date	Cost
Feasibility	coverage mapping			2/2021	6/2021	\$ 30,000
Design	estimate 2 existing towers 1 new tower			9/2021	3/2022	\$ 110,000
Construction	as above			3/2022	6/2023	\$ 1,100,000
	Total Cost					\$ 1,240,000
	Summary					
	Prior Years					
	2021					\$ 100,000
	2022					\$ 540,000
	2023					\$ 600,000
	2024					
	2025					
	2026					
	After 2026					
	Total Cost (must be	the same as tota	l of pha	ses above)	\$ 1,240,000

\$ 1,240,000
\$ 1,240,000

Funding		
Federal	\$	150,000
State		150,000
Operating Budget		-
Other		-
Total Funded		300,000
Unfunded County Share		940,000
Total	\$ 3	1,240,000
		•



E V E L O P M Planning

Community Development Program

Project Type: Other

Project Purpose: Community Development

New (Y/N) Y
Routine (Y/N): Y
Estimated Start Date: 01/2021
Estimated Completion Date: 12/2026
Estimated Total Cost: \$6,000,000

Project Description

Project Name:

This Program is designed to assist communities that wish to invest in initiatives that benefit their community and advance County Goals as provided for in the County's adopted plans and policies and/or as directed by policy initiatives of the Legislature in cooperation with the Executive Branch. The Program will not fund open space, recreation, or transportation projects as provided for elsewhere in this Capital Program. In addition, the Program is not designed to fund normal maintenance activities or lack thereof.

Project Detail and Status

The Program will provide matching funds for infrastructure investments such as water and sewer to assist economic development and housing projects, community service facilities such as health and child care, and public facilities that result in shared services and lower costs at the community level. The level of required match will be determined on a case by case basis but will not exceed 75% of the project costs and individual awards will not exceed \$500,000 for any project. The County must be able to obtain a bondable interest in the project and the proposed activity must be one considered as a "county purpose" under applicable laws. In the case of economic development the County has special state authorizing legislation that allows it to fund "industrial projects" that generate economic activity defined as job creation and retention. The project application process would be managed cooperatively by the Department of Economic Development, the Planning Department, and other departments as appropriate given the application.. Communities would be requested to submit preliminary applications for consideration before being directed to submit full project details. Priority would be given to innovative "ready to go" projects.

F	Phase Description		Start Date	Completion Date	Cost
Design					
Construction			1/2021	12/2026	\$ 6,000,000
Acquisition					
	Total Cost				\$ 6,000,000
	Summary				
	Prior Years				
	2021				\$ 1,000,000
	2022				\$ 1,000,000
	2023				\$ 1,000,000
	2024				\$ 1,000,000
	2025				\$ 1,000,000
	2026				\$ 1,000,000
	After 2026				
	Total Cost (must be	the same as total	of phases above	?)	\$ 6,000,000

Costs	
Capital Fund	\$ 6,000,000
Operating Budget	
Other	
Total	\$ 6,000,000

- - -
-
-
-
6,000,000
6,000,000
5



Project Name: Transportation Planning Studies
Project Type: Economic Development/Transportation
Planning Studies as required be the Work

E C O N O M I C

D E V E L O P M E N T

Project Purpose: Program of the UCTC

New (Y/N) N
Routine (Y/N): Y
Estimated Start Date: 04/2021
Estimated Completion Date: 04/2026
Estimated Total Cost: \$900,000

Project Description

Planning studies as required by the Ulster County Transportation Council.

Project Detail and Status

Funding for various planning studies as required by the Ulster County Transportation Council.

Pha	ase Description		Start Date	Completion Date		Cost
Planning Studies	Implement the work pr	ogram of the	4/2021	4/2026	\$	900,000
Construction						
Acquisition						
_	Total Cost				\$	900,000
	Summary					
	Prior Years					
	2021				\$	150,000
	2022				\$	150,000
	2023				\$	150,000
	2024				\$	150,000
	2025				\$	150,000
	2026				\$	150,000
	After 2026					·
	Total Cost (must be th	ne same as total o	f phases ab	ove)	\$	900,000

	Costs	
Г	Capital Fund	\$ 900,000
- 1	Operating Budget	
- 1	Other	
1	Total	\$ 900,000

Funding	
Federal	\$ 855,000
State	-
Operating Budget	=
Other	-
	-
Total Funded	855,000
Unfunded County Share	45,000
Total	\$ 900,000

R E C R E A T I



Department of Public Works - Highway and Bridges

Ashokan Rail Trail Structures

Project Type: Transportation Infrastructure

Project Purpose: Useful Life
New (Y/N) Y

Routine (Y/N):
Estimated Start Date:
Estimated Completion Date:
Estimated Total Cost:

\$250,000

Project Description

Project Name:

The Ashokan Rail Trail opened for public use in 2019. The trail is 11.5 miles in length, has 2 bridges, a boardwalk and numerous culverts. Ulster County is responsible for the inspection and maintenance of these structures. This project intends to set aside money for structure inspections, maintenance and replacement.

Project Detail and Status

Since the Ashokan Rail Trail was opened in 2019, it is anticipated that the first years of this Capital will only be for inspection and maintenance costs. Biannual structural inspections will be utilized.

				Start	Completion		
Phase Description			Date	Date	Cost		
Design	Design		1/2022	12/2026	\$ 225,000		
Construction		1/2023	12/2026	\$	25,000		
Acquisition							
	Total Cost					\$	250,000
	Summary						
	Prior Years						
	2021						
	2022					\$	70,000
	2023					\$	12,000
	2024					\$	75,000
	2025					\$	13,000
	2026					\$	80,000
	After 2026						
	Total Cost (must b	e the same	as total of pho	ises above	•)	\$	250,000

Costs			
Capital Fund		\$	250,000
Operating Bud	dget		-
Other			-
Total		\$	250,000

Funding	
Federal	\$ -
State	-
Operating Budget	-
Other	-
Total Funded	 -
Unfunded County Share	250,000
Total	\$ 250,000
	 •



E V E L O P M Department of Public Works - Buildings and Grounds

Ulster County Enterprise West Redevelopment Project

Project Type: Facilities
Project Purpose: Program/Policy

New (Y/N) Y Routine (Y/N): N

Estimated Start Date: 11/15/2020
Estimated Completion Date: 12/31/2023
Estimated Total Cost: \$2,905,995

Project Description

Project Name:

This project is to redevelop the former Bank of America buildings in the Town of Ulster into a hub for small-scale manufacturing and arts-related uses, in order to support the County's economic development strategy, encourage the creation of high-quality local jobs, and return the property to productive uses that generate municipal tax revenues. The project represents the estimated cost of capital improvements that will be necessary over the course of several phases to a) secure the building and prevent further deterioration, b) complete necessary repairs to meet minimum building occupancy standards, and c) renovate and improve the buildings to the specifications required by future tenants. To secure adequate funding for future phases, the County will explore state/federal grants, private financing, and/or cooperation with private/not-for-profit development partners.

Project Detail and Status

After securing title to the property in early 2020, the County completed an emergency capital project to provide electrical utility service to the building in order to prepare it for potential use as an emergency field hospital. Since then, UCDPW has continued to identify defered maintenance projects that could be completed in-house or with small contracts funded through the operating budget. In late 2020, a capital project will be established to complete Phase 1 projects (necessary to secure the building and prevent deterioration during the winter and to obtain a temporary Certificate of Occupancy to allow possible future tenants to tour the building). In 2021, the County will evaluate future ownership options before continuing with additional capital investments.

				Start	Completion	
Phase Description			Date	Date	Cost	
Design				11/2020	12/2021	\$ 370,000
Construction				12/2020	12/2023	\$ 2,535,995
Acquisition				-	-	\$ -
	Total Cost					\$ 2,905,995
	Summary					
	Prior Years					\$ 399,282
	2021					\$ 529,400
	2022					\$ 1,462,813
	2023					\$ 514,500
	2024					\$ -
	2025					\$ -
	2026					\$ -
	After 2026		•			\$ -
	Total Cost (must be	e the same	as total of pho	ises above)	\$ 2,905,995

Costs	
Capital Fund	\$ 2,905,995
Operating Budget	
Other	
Total	\$ 2,905,995
	-

Funding	
Federal	\$ -
State	-
Operating Budget	-
Other	-
Total Funded	-
Unfunded County Share	2,905,995
Total	\$ 2,905,995
	<u> </u>



L T U R E

R E C R E A T I Project Name: Ringston Rail Trail CP #334
Project Type: Transportation/Recreation

Project Purpose: Culture & Recreation
New (Y/N) N
Routine (Y/N): N

Estimated Start Date: 03/2015
Estimated Completion Date: 12/2021
Estimated Total Cost: \$2,725,000

Project Description

Planning, design and construction of a non-motorized, shared-use trail connecting the existing O&W Rail Trail (Hurley Rail Trail) with the City of Kingston (at Washington Avenue). The project assessed two alternative routes. Alternative 1 was the abandoned O&W right-of-way between Hurley and Kingston. Alternative 2 was the County-owned Ulster & Delaware Railroad corridor plus available NYSDOT right-of-way on Route 209. County has received Final Design approval from NYSDOT for Alternative 1.

Project Detail and Status

The Project has completed the Design and Right-of-Way Incidentals Phase. The County has secured two of three necessary permanent easements, but the third was held up by litigation, which was won by the County in May 2020. The project is anticipated to go to construction in spring or summer 2021.

				Start	Completion	
Phase	Description			Date	Date	Cost
Design				3/2015	2/2020	\$ 245,000
Acquisition				7//2018	5/2020	\$ 60,000
Construction an	d Inspection			6/2020	12/2021	\$ 2,420,000
	Total Cost					\$ 2,725,000
St	ımmary					
	Prior Years					\$ 305,000
	2021					\$ 2,420,000
	2022					\$ -
	2023					\$ -
	2024					\$ -
	2025					\$ -
	2026					\$ -
	After 2026					\$ -
To	otal Cost (mus	st be the s	same as total o	f phases a	bove)	\$ 2,725,000

Costs	S
Capital Fund	\$ 2,725,000
Operating Budget	
Other	
Total	\$ 2,725,000

Funding	
Federal	\$ 1,868,000
State	467,000
Operating Budget	-
Other	-
Total Funded	2,335,000
Unfunded County Share	390,000
Total	\$ 2,725,000



C U L T U R E

R E C R E A T I Project Name:

Project Name:

Project Name:

Planning

Ulster County Midtown Linear Park

CP#479

Project Type: Transportation/Recreation
Project Purpose: Culture & Recreation
New (Y/N) N

New (Y/N)NRoutine (Y/N):NEstimated Start Date:06/2018Estimated Completion Date:12/2021Estimated Total Cost:\$2,288,000

Project Description

The Project will design, engineer and construct an approximately 0.8-mile multi-use recreational trail/ linear park from Cornell Street to Westbrook Lane in the City of Kingston along the County-owned Ulster & Delaware (U&D) Corridor. The Project will provide a much-needed safe pedestrian and bicycle link from Midtown Kingston to the Kingston Plaza/ Uptown Kingston.

Project Detail and Status

In 2017, the County applied for and was awarded a grant for \$1.5 million from the Transportation Alternatives Program (TAP), which is administered by the NYSDOT and will cover 80% of the anticipated Project costs. The County's local share will be paid from a private grant through the Community Foundations of the Hudson Valley. The UC Legislature authorized the Capital Project for preliminary design and ROW incidentals in Dec. 2017. The County received final design approval from NYSDOT in March 2020 and is currently completing right-of-way acquisitions.

		Start	Completion	
Phase Description		Date	Date	Cost
Design and ROW Incidentals			12/2021	\$ 198,000
ROW AQ		1/2020	5/2020	\$ 110,000
Construction/ Construction Inspecti	on	1/2020	12/2021	\$ 1,980,000
Total Cost				\$ 2,288,000
Summary				
Prior Years				\$ 208,000
2021				\$ 2,080,000
2022				
2023				
2024				
2025				
2026				
After 2025				
Total Cost (must be	the same as total of pi	hases above	?)	\$ 2,288,000

Costs	
Capital Fund	\$ 2,288,000
Operating Budget	
Other	
Total	\$ 2,288,000

Funding	
Federal	\$ 1,508,300
State	-
Operating Budget	-
Other	614,700
Total Funded	2,123,000
Unfunded County Share	165,000
Total	\$ 2,288,000



L T U

Е

R

E C

E

A T I

o

Project Name: Planning
Open Space & Recreation Fund

Project Type: Other

Project Purpose: Recreation/Environment

New (Y/N) N
Routine (Y/N): Y
Estimated Start Date: 01/2019
Estimated Completion Date: 12/2026
Estimated Total Cost: \$3,129,000

Project Description

This program will provide matching funds for open space protection, farmland preservation, and expansion of public recreational opportunities consistent with the County's adopted Open Space Plan. Matching funds will be used for conservation easements, property acquisition, and filling of gaps in the County's multi-use trail system.

Project Detail and Status

The County's adopted Open Space Plan (2007) calls for the creation of an Open Space Fund that would provide matching funds for open space protection consistent with the recommendations in the Plan. The fund would be used to leverage federal, state and private funding for open space preservation through purchase of easements or acquisition of title. The County will develop a funding application managed by the Planning Department and Department of Environment. Eligible applicants include municipalities and non-profit organizations, and all projects must document local support and willing landowners. The Agricultural and Farmland Protection Board's support will be required for all farmland preservation projects. In addition to open space preservation, the capital program may also be used to implement the Ulster County Transportation Council's Non-Motorized Transportation Plan (NMT) by filling gaps in the County's multi-use trail system. Funding for trail maintenance is not eligible.

				Start	Completio	
P	hase Description			Date	n Date	Cost
Design						
Construction						
Acquisition				1/2019	12/2026	\$ 3,129,000
	Total Cost					\$ 3,129,000
	Summary					
	Prior Years					\$ 129,000
	2021					\$ 500,000
	2022					\$ 500,000
	2023					\$ 500,000
	2024					\$ 500,000
	2025					\$ 500,000
	2026					\$ 500,000
	After 2025					
	Total Cost (must be	the same	e as total of pho	ases above)	\$ 3,129,000

Costs	S
Capital Fund	\$ 3,129,000
Operating Budget	
Other	
Total	\$ 3,129,000

\$ -
-
-
-
 - 29,000 29,000



C U L T U R

&

R E C R E A T I O N Project Name: Planning
Stream Management Plan

Project Type: Green Infrastructure
Project Purpose: Culture & Recreation

New (Y/N)NRoutine (Y/N):NEstimated Start Date:01/2021Estimated Completion Date:06/2022Estimated Total Cost:\$200,000

Project Description

Ulster County will act as fiscal agent working with stakeholders and appropriate agencies will cause to be prepared a Stream Management Plan for the Lower Esopus.

Project Detail and Status

The Plan will identify projects that can be carried out that will improve water quality, recreational access, flood protection, etc. Funding is part of the Consent Order between NYCDEP and NYSDEC.

				Start	Completion	
P	Phase Description			Date	Date	Cost
Kickoff	Data gathering			1/2021	10/2021	\$ 60,000
Draft Report	Recommendations			10/2021	6/2021	\$ 100,000
Public	Outreach			8/2021	6/2022	\$ 40,000
	Total Cost					\$ 200,000
	Summary					
	Prior Years					
	2021					\$ 160,000
	2022					\$ 40,000
	2023					
	2024					
	2025					
	2026					
	After 2026					
	Total Cost (must be	the same	e as total of p	hases abo	ve)	\$ 200,000

Costs	
Capital Fund	\$ 200,000
Operating Budget	
Other	
Total	\$ 200,000

Funding	
Federal	
State	
Operating Budget	
Other	200,000
Total Funded	200,000
Unfunded County Share	
Total	\$ 200,000